

Detroit at Valparaiso Saturday, February 6, 2010 - 1 p.m.

Men's Basketball Contact: Aaron Leavitt Aaron.Leavitt@valpo.edu 219.464.6953 (phone) * 219.464.5762 (fax) 1009 Union Street * Valparaiso, IN * 46383 www.valpoathletics.com

2009-2010 CRUSADER SCHEDULE

DATE	OPPONENT	TIME	RESULT
Nov. 1	Indianapolis!	4 p.m.	L 88-83
Nov. 13	at Ball State	6 p.m.	L 88-78
Nov. 15	at #6/4 North Carolina	3 p.m.	L 88-77
Nov. 19	IU-South Bend	7:05 p.m.	W 78-56
Nov. 22	at #2/2 Michigan State #	11 a.m.	L 90-60
Nov. 27	at Georgia Southern #	6:30 p.m.	W 97-89
Nov. 28	vs. Troy#	2 p.m.	L 80-64
Nov. 29	vs. Arkansas-Fort Smith #	noon	W 86-74
Dec. 5	at #23/20 Butler *	6 p.m.	L 84-67
Dec. 9	at #5/5 Purdue	6 p.m.	L 86-62
Dec. 12	Toledo	2 p.m.	W 81-49
Dec. 19	Concordia (Wis.)	7:05 p.m.	W 83-57
Dec. 22	at IPFW	6 p.m.	L 75-72
Dec. 27	at Akron	1 p.m.	L 77-57
Dec. 31	Milwaukee *	7:05 p.m.	W 55-54
Jan. 2	Green Bay *	7:05 p.m.	L 64-58
Jan. 8	at Detroit *	6 p.m.	L 77-67
Jan. 10	at Wright State *	3 p.m.	L 59-57
Jan. 14	Youngstown State *	7:05 p.m.	W 70-66
Jan. 16	Cleveland State *	1 p.m.	W 78-71
Jan. 21	at UIC *	7 p.m.	W 64-58
Jan. 23	at Loyola *	3 p.m.	W 86-67
Jan. 29	at Milwaukee *	7 p.m.	L 85-82
Jan. 31	at Green Bay *	1 p.m.	W 84-79
Feb. 4	Wright State *	7:05 p.m.	L 75-71
Feb. 6	Detroit *	1 p.m.	
Feb. 8	UIC *	7:05 p.m.	
Feb. 11	at Cleveland State *	6 p.m.	
Feb. 13	at Youngstown State *	6:05 p.m.	
Feb. 17	Loyola *	7:05 p.m.	
Feb. 20	at Bowling Green	1 p.m.	
Feb. 26	Butler *	8 p.m.	
Mar. 2-9	at Horizon League Championsh	ips	

All times Central.

Home games in bold and played at Athletics-Recreation Center.
! - indicates exhibition game

- at Legends Classic (Campus sites/Statesboro, Ga.)
* - indicates Horizon League game

2009-2010 CRUSADER ROSTER

#	Name	Pos.	Ht.	Wt.	Yr.	Hometown/High School [Prev. School]
1	Michael Rogers	G	6'6"	215	Jr.	Kingston, Jamaica/Redemption [NY] Christian
3	Hrvoje Vucic	C	7'1"	220	Fr.	Split, Croatia/Faust Vrancic
4	Cory Johnson	F	6'7"	225	R-Jr.	Duluth, Minn./Duluth East (Iowa State)
5	Cameron Witt	F	6'9"	215	So.	Launceston, Tasmania, Australia/Launceston
10	Brandon McPherson	G	6'1"	210	R-Sr.	Indianapolis, Ind./Lawrence North
11	Nick Shelton	G	5'11"	150	So.	Frankenmuth, Mich./Frankenmuth
14	Howard Little	G	6'3"	205	Jr.	Chicago, Ill./Stoneridge [Calif.] School
15	Erik Buggs	G	5'10"	155	So.	Memphis, Tenn./Mitchell
20	Tommy Kurth	G	6'1"	175	Fr.	Osceola, Ind./Penn
23	Matt Kenney	G	6'3"	205	Fr.	Mooresville, Ind./Mooresville
32	Brandon Wood	G	6'2"	190	R-So.	Kokomo, Ind./Kokomo (Highland C.C./Southern III.)
33	Chris Halvorsen	F	6'8"	190	Fr.	St. Paul, Minn./Henry Sibley
42	Milos Milosevic	F	6'7"	235	So.	Bar, Montenegro/Oakmont [Calif.] H.S. (Yuba College)
45	Ryan Broekhoff	G	6'6"	185	Fr.	Frankston, Victoria, Australia/Australian Institute of Sport
H	ead Coach: Homer Drev	v (Willia	m Iewell '	66) - 21	st season	at Valpo (613-411 overall: 344-289 at Valpo)

Associate Head Coach: **Bryce Drew** (Valparaiso '98) - 5th season Assistant Coaches: **Luke Gore** (Bethel [Tenn.] '01) - 8th season; **Chris Sparks** (Valparaiso '00) - 3rd season

Student Assistant: **Jake Diebler** (Valparaiso '09) - 1st season Graduate Assistant: **Dan Hartfield** (Green Bay '09) - 1st season The Matchup: Valparaiso (11-13, 6-6 Horizon) plays the middle game of a three-game homestand Saturday afternoon as the Crusaders host Detroit (14-9, 7-5 Horizon) in the HLN Game of the Week. Saturday is also the Valparaiso University Athletics Hall of Fame 2010 induction ceremony, with the four former Crusaders that will be inducted this year being honored at half-time of the game.

Last Time Out: Valparaiso struggled shooting the ball from the floor Thursday night at the Athletics-Recreation Center, eventually falling in Horizon League action to Wright State, 75-71. The Crusaders managed to overcome a ten-point halftime deficit, taking the lead with 12:30 to play, but the Raiders reclaimed the lead for good just over two minutes later. Valpo, which entered the game leading the league in 3-point percentage, suffered through one of its worst shooting nights of the season from downtown, ending the game 4-of-22 (18.2%). Brandon Wood led the Crusader effort with 18 points and nine rebounds, while Brandon McPherson scored 17 and Cory Johnson 16. Ryan Broekhoff set a new career best, leading all players with 13 rebounds.

Series History: The Crusaders trail the all-time series against the Titans, 10-6, and dropped the last meeting in Detroit on Jan. 8, 77-67. Valpo led by ten at the half, but the Titans blitzed the Crusaders with 53 second-half points to earn the victory. Cory Johnson knocked down ten of 16 attempts from the floor en route to a career-high 31 points. Included among his ten field goals were his first three 3-pointers of the season, as the redshirt junior was a perfect 3-for-3 from behind the arc. Johnson also stepped up at the free throw line, hitting 8-for-10 from the foul stripe.

Following the Crusaders: Saturday's game can be seen locally on Comcast SportsNet Chicago as part of the HLN Game of the Week package, with Will Haskett and Damon Lewis on the call. As always, it can also be heard live on the Valpo Sports Radio Network (WAKE, 1500 AM, Valparaiso; WEFM, 95.9 FM, Michigan City; WLPR, 89.1 FM, Lowell). Veteran broadcaster Todd Ickow returns for his 19th season on play-by-play for the Crusaders, while Valpo alumnus Andy Viano will handle the color commentary. The game can also be seen live online on the Horizon League Network. Links for the VSRN audio and HLN Video, as well as live statistics, can be found at www.valpoathletics.com.

SPORTS MEDIA RELATIONS

Requests to cover home games should be made through Aaron Leavitt, Associate Director of Sports Media Relations, by contacting 219-464-6953. Seating is available courtside at the ARC for working media. Media guides, game notes and statistics from both schools will be available to working media.

During the week, all player and coach interview requests should be directed to Aaron Leavitt. Media planning to attend practice should call ahead to Leavitt to confirm practice time. Game-day interviews prior to the match are not permitted. Coach Drew and requested players, as well as requested visiting personnel, will be available following the game.



Detroit at Valparaiso Saturday, February 6, 2010 - 1 p.m.

> Men's Basketball Contact: Aaron Leavitt Aaron.Leavitt@valpo.edu 219.464.6953 (phone) * 219.464.5762 (fax) 1009 Union Street * Valparaiso, IN * 46383 www.valpoathletics.com

HORIZON LEAGUE STANDINGS (as of Feb. 5)

TEAM	HL	OVR
Butler	12-0	19-4
Wright State	8-4	15-8
Cleveland State	7-4	11-12
Detroit	7-5	14-9
Green Bay	7-5	15-9
Valparaiso	6-6	11-13
Milwaukee	5-6	13-10
Loyola	4-8	13-9
Youngstown State	2-10	8-14
UIC	1-11	5-17

SCHEDULE

Saturday, February 6 *Detroit at Valparaiso, 1 p.m.

*Cleveland State at Loyola, 3 p.m. *Youngstown State at UIC, 3 p.m. *Milwaukee at Green Bay, 7 p.m. *Wright State at Butler, 7 p.m.

Monday, February 8

Chicago State at Detroit, 6 p.m. *Loyola at Butler, 6 p.m. *UIC at Valparaiso, 7:05 p.m.

Thursday, February 11

*Butler at Youngstown State, 6 p.m. *Green Bay at Detroit, 6 p.m. *Milwaukee at Wright State, 6 p.m. *Valparaiso at Cleveland State, 6 p.m.

Saturday, February 13

*Butler at Cleveland State, 1 p.m.

*Milwaukee at Detroit, 3 p.m.

*Green Bay at Wright State, 6 p.m.

*Valparaiso at Youngstown State, 6 p.m.

*UIC at Loyola, 7 p.m.

A Rare Home Loss...: With four of its final six league games at home, the Crusaders have a chance to move up the league standings thanks to their homecourt advantage, one of the most pronounced in the Horizon League. Valpo did suffer a home loss last time out to Wright State, just its second loss at the ARC this season. The Crusaders are now 6-2 at the ARC this year and 176-39 (.819) over the past 17 seasons. In addition, the Crusaders need just one more home win to clinch their 18th consecutive season above .500 at home.

...Follows Rare Road Success: For the first time since Jan. 2006, Valparaiso found itself playing four consecutive true road games over the past two weekends. But despite being away from home, the Crusaders excelled, winning three games and coming two seconds away from overtime in the other. It was the first time in Valpo's D-I history it has won three games in a road trip of four or more consecutive true road games, and the first time since Feb. 2003 it won three true road games in a single road trip.

Off Night from Downtown: Valparaiso struggled mightily with the 3-pointer last time out against Wright State, hitting just 4-of-22 (18.2%) from behind the arc while losing by just four points. It was quite the deviation from the norm for a Crusader squad which entered the game leading the league in 3-point percentage both overall (.393) and in league play (.413). It was just the fourth time this year the Crusaders had been held to four triples in a game and was Valpo's worst shooting performance from behind the arc since a 4-of-23 effort at Michigan State.

Welcome Back, Offense: Despite their shooting woes, the Crusaders still put up 71 points Thursday, including a 50-point second half, continuing a recent trend of offensive production. Valpo had scored 82 or more points in each of their previous three outings prior to Wright State, averaging 84.0 PPG over that stretch, the first time since Dec. 29, 2005-Jan. 7, 2006 (Centenary, Oakland, Longwood) that Valpo had scored 82 or more in three straight regulation games. Over the last four games, the Crusaders have four players averaging 11.3 PPG or better and are hitting at nearly a 50% (109-of-220) clip from the floor.

Tri-Captains: Head coach Homer Drew has appointed a trio of Crusaders to serve as captains for the 2009-2010 season. Fifth-year senior Brandon McPherson, redshirt-junior Cory Johnson and junior Howard Little will represent the Crusaders in that capacity this year. For McPherson, it is the fourth straight season he has been tabbed a captain.

HORIZON LEAGUE STATISTICS (as of Feb. 5)

OTATIOTIOS (as of re	D. 3)
SCORING	PPG
1. Brandon Wood - Valpo	18.6
2. Norris Cole - CSU	16.4
3. Rahmon Fletcher - UWGB	16.3
4. Gordon Hayward - Butler	16.2
5. Cory Johnson - Valpo	15.7
REBOUNDING	RPG
1. Andy Polka - Loyola	9.0
2. Eli Holman - Detroit	8.5
3. Gordon Hayward - Butler	7.9
4. Randy Berry - UWGB	7.7
5. Jeremy Buttell - UIC	7.0
ASSISTS	APG
Spencer Stewart - UIC	4.9
2. Courtney Stanley - Loyola	4.7
3. Bryquis Perine - UWGB	4.2
4. Ricky Franklin - UWM	4.0
5. Norris Cole - CSU	3.9
FIELD GOAL PCT.	FG%
1. Eli Holman - Detroit	.612
2. Cory Johnson - Valpo	.576
3. Willie Veasley - Butler	.494
4. Matt Howard - Butler	.487
5. Gordon Hayward - Butler	.479
THREE-POINT PCT.	3PT%
1. Geoff McCammon - Loyola	.474
2. Brandon McPherson - Valpo	.458
3. Seth Evans - UWGB	.443
4. Jeremy Montgomery - CSU	.442
5. Marcus Thomas - Loyola	.438
FREE THROW PCT.	FT%
1. Troy Tabler - WSU	.906
2. Jeremy Montgomery - CSU	.867
3. Robo Kreps - UIC	.857
4. Brandon McPherson - Valpo	.850
5 Cordon Harmand Butlon	935

Crusaders to Take On BG: Valparaiso found out its final non-league opponent of the regular season on Monday, as the Crusaders will face off against Bowling Green on Saturday, Feb. 20 as part of the BracketBusters series. The Crusaders are in their sixth season participating in the BracketBusters series and are 3-2 over the past five years in the event. As part of the BracketBusters contract, Bowling Green will come to Valparaiso for a game at the ARC either during the 2010-2011 or 2011-2012 campaigns.

Tough Start: With the Crusaders just two wins shy of hitting the .500 mark for the first time this year, it's worth noting the struggles Valpo faced early on this season. The Crusaders took on four teams ranked in the nation's top-25 at the time of the game, all on the road, within the first nine games of the season, part of a stretch that saw Valpo play 10 of its first 13 games away from home. In addition, Valpo came into the year with the second-least experienced team in the league (based on Ken Pomeroy's Experience statistic) and features three freshmen and two sophomores within the regular rotation.

HEAD COACH HOMER DREW

Dr. Homer Drew has built a championship legacy at Valpo and developed a program considered by many to be among the best at the NCAA Division I mid-major level. One of the longest-tenured head coaches in the country, the 2009-2010 season marks the seventh season in Drew's second stint at the helm of the Crusader program, and 21st season at Valpo overall.

Drew ranks seventh among active Division I head coaches in career victories with 602 wins; a number which places him 32nd all-time among coaches with at least 10 years of Division I coaching experience. Drew surpassed the 600-win milestone for his career during the 2008-09 campaign with a 71-47 victory over Loyola on Feb. 13, 2009. He also coached his 1,000th game overall as a head coach in Valpo's Horizon League Championship matchup with Wright State last year.



Detroit at Valparaiso Saturday, February 6, 2010 - 1 p.m.

> Men's Basketball Contact: Aaron Leavitt Aaron.Leavitt@valpo.edu 219.464.6953 (phone) * 219.464.5762 (fax) 1009 Union Street * Valparaiso, IN * 46383 www.valpoathletics.com

CRUSADER ALL-TIME LEADERS POINTS

	NAME	YEARS	POINT
1.	Bryce Drew	1994-98	2,142
2.	Tracy Gipson	1989-93	1,785
3.	Dan Oppland	2002-06	1,780
4.	Lubos Barton	1998-02	1,675
5.	Raitis Grafs	1999-03	1,621
6.	Bruce Lindner	1967-70	1,539
7.	Dick Jones	1965-68	1,520
8.	Harry Bell	1984-88	1,508
9.	David Redmon	1992-95	1,470
10.	Jim Ford	1985-89	1,436
11.	John Wolfenberg	1970-73	1,430
12.	Jeff Simmons	1978-82	1,395
13.	Mike Jones	1986-90	1,378
14.	Milo Stovall	1998-02	1,345
15.	Chuck Kriston	1960-63	1,287
16.	Darryl Ashby	1974-78	1,247
17.	Lance Barker	1991-95	1,196
18.	Scott Anselm	1985-89	1,195
19.	Vern Curtis	1964-67	1,190
20.	Urule Igbavboa	2005-09	1,182

REBOUNDS

	IVEDU	OIND	•
	NAME	YEARS	BOARD
1.	Chris Ensminger	1992-96	910
2.	Raitis Grafs	1999-03	841
3.	Dan Oppland	2002-06	782
4.	Lubos Barton	1998-02	753
5.	Urule Igbavboa	2005-09	706
6.	Joaquim Gomes	2000-04	704
7.	John Wolfenberg	1970-73	702
8.	Jeff Simmons	1978-82	681
9.	Darryl Ashby	1974-78	662
10.	Harry Bell	1984-88	647
11.	Jim Ford	1985-89	641
12.	Ken Rakow	1964-67	622
13.	Wally Schultz	1970-73	584
14.	Bill Jenkins	1994-98	574
15.	Zoran Viskovic	1996-99	551
16.	Joel Oberman	1971-75	546
	Jon Robisch	1961-64	546
18.	Jim Stueve	1982-86	545
19.	Donald Bielke	1951-53	521
	Max Kipfer	1975-79	521

STEALS

	SIEALS									
	NAME	YEARS	STEALS							
1.	Lubos Barton	1998-02	190							
2.	Bryce Drew	1994-98	186							
3.	Ali Berdiel	2001-06	176							
4.	Scott Anselm	1985-89	174							
5.	Milo Stovall	1998-02	165							
6.	John McIlvain	1980-84	157							
7.	Jamie Sykes	1993-98	150							
8.	Raitis Grafs	1999-03	142							
9.	Tracy Gipson	1989-93	138							
10.	Jake Diebler	2005-09	130							

Wood Leads the Way: Redshirt sophomore guard Brandon Wood has proven to be among the most prolific scorers the Crusaders have seen in their D-I history, scoring 30 or more points twice already to join Bryce Drew and Dan Oppland as the only players in the last 15 years to score 30 multiple times in a career, including a Valpo D-I record 39 at Georgia Southern earlier this year. Wood, who currently paces the Horizon League with 18.6 points/game and also ranks among the league's best in all three shooting percentages, also has reached at least 20 points on eight other occasions. Most recently, Wood tied for game-high honors Thursday night with 18 points against Wright State, while also matching his career best with nine rebounds.

McPherson Back on Track: Fifth-year senior guard Brandon McPherson became the 29th player in Crusader basketball history to reach the 1,000 point milestone with a leaner from the baseline midway through the first half in the victory over Cleveland State Jan. 16. After failing to reach double figures in the seven-game stretch from Concordia through Wright State, McPherson has hit double figures in each of the last seven games, including a pair of 20+ point games in wins over YSU and CSU. McPherson's streak looked like it might end last time out against WSU when he went into halftime scoreless, but the senior came out and scored 17 second-half points to help the Crusader cause.

Johnson Showcases His Versatility: Redshirt junior forward Cory Johnson has made himself known as one of the league's premier post threats, one of just two league players that rank in the top-ten in both scoring and rebounding. But Johnson has stepped out behind the arc over the last month and showcased his shooting ability, as after going 0-of-4 over the season's first 15 games from downtown, he is 14-of-22 from deep over the last nine contests. None of his triples were bigger than his third one Sunday at Green Bay, which gave Valpo the lead for good in the win and capped a 20-point day. Last time out, Johnson scored Valpo's first ten points of the game and ended the night with 16 points.

Broekhoff Continues to Produce: Freshman guard Ryan Broekhoff has enjoyed a stellar six-game stretch of production off the bench since the start of the Cleveland State game. After reaching double figures just twice in the season's first 18 games, Broekhoff has scored ten or more points three times in the last six, including a season-best 20 on six 3-pointers at Loyola. Over the six-game stretch, the freshman is averaging 10.3 PPG and 7.0 RPG. Most recently, Broekhoff pulled down a new careerbest 13 rebounds while also chipping in seven points against Wright State.

Quickly: Johnson's field goal percentage (.576) ranks 13th nationally ... Valpo out-rebounded Wright State Thursday night, 40-28, just the third Horizon League the Crusaders have held the rebounding edge in this season ... the Raiders hit 50% (10-of-20) of their 3-point attempts Thursday, matching the highest 3-point % by a Crusader opponent this season ... Valpo has forced just 9.3 turnovers/game over its last four games after forcing 14.2/game over the season's first 20 contests.

CRUSADER ALL-TIME LEADERS ASSISTS

	NAME	YEARS	ASTS
1.	Bryce Drew	1994-98	626
2.	John McIlvain	1980-84	582
3.	Ali Berdiel	2001-06	507
4.	Jarryd Loyd	2004-08	405
5.	Todd Smith	1985-89	368
6.	Scott Anselm	1985-89	360
	Lubos Barton	1998-02	360
8.	Jamie Sykes	1993-98	359
9.	Rob Cavanaugh	1990-94	329
10.	Tracy Gipson	1989-93	316
11.	Milo Stovall	1998-02	295
12.	Jared Nuness	1997-02	290
13.	Tim Hostetler	1974-78	284
14.	Brandon McPherson	2005-pres.	281
15.	Greg Tonagel	1998-04	280
16.	Ron Howard	2003-06	247
17.	Jake Diebler	2005-09	225
18.	Mike Jones	1986-90	217
	Darryl Ashby	1974-78	201
20.	Randy Okrzesik	1980-82	200

FIELD GOAL PCT.

_	ILLD G	UALF	
	NAME	YEARS	FG%
1.	Zoran Viskovic	1996-99	59.5%
2.	Ivan Vujic	1998-00	56.3%
3.	Raitis Grafs	1999-03	55.7%
4.	Urule Igbavboa	2005-pres.	53.6%
5.	Chris Ensminger	1992-96	52.3%
6.	Morris Smith*	1979-81	52.2%
7.	Dan Oppland	2002-06	51.7%
8.	Jeff Simmons	1978-82	51.5%
9.	Bill Jenkins	1994-98	50.4%
10.	Anthony Allison	1994-96	50.1%
	3.6: : 50/	0 0 11 1	

Minimum 500 field goal attempts

* - Failed to meet min. attempts requirement, but retains position when given minimum

THREE-POINT PCT.

	NAME	YEARS	3PT%
1.	Samuel Haanpää	2006-08	44.5%
2.	Bryce Drew	1994-98	43.5%
	Shawn Huff	2004-08	43.5%
4.	Lance Barker	1991-95	42.8%
5.	Seth Colclasure	2002-06	42.6%
6.	Rob Cavanaugh	1990-94	42.3%
7.	Brandon McPherson	2005-pres.	42.2%
8.	Casey Schmidt	1992-94	41.0%
9.	Mike Jones	1986-90	40.9%
10.	Scott Anselm	1985-89	39.1%
	Minimum 150	career attembte	



Detroit at Valparaiso Saturday, February 6, 2010 - 1 p.m.

Men's Baskethall Contact: Aaron Leavitt Aaron.Leavitt@valpo.edu 219.464.6953 (phone) * 219.464.5762 (fax) 1009 Union Street * Valparaiso, IN * 46383 www.valpoathletics.com

TEAM COMPARISON

VALPO UDM Record 11-13 14-9 Points Scored 72.2 70.7 Points Allowed 72.8 65.4 First Half Pts. 33.6 32.2 Second Half Pts. 38.7 37.9 FG% 46.8% 46.7% Opp. FG% 45.1% 40.6% 3-pt. % 38.3% 33.6% Opp. 3-pt. % 37.0% 29.6% Free Throw % 70.6% 65.1% Total Rebounds 32.5 36.4 Offensive Rebs. 10.5 12.1 Reb. Margin -0.4 +4.3 Assists 15.0 14.1 Turnovers 13.9 16.2 TO Forced 13.4 16.1 Steals 7.0 7.6 Blocks 2.3 4.2 Fouls 19.7 19.1 Home Attendance 2,590 2,664	
VALPO	UDM
11-13	14-9
72.2	70.7
72.8	65.4
33.6	32.2
. 38.7	37.9
46.8%	46.7%
45.1%	40.6%
38.3%	33.6%
37.0%	29.6%
70.6%	65.1%
32.5	36.4
10.5	12.1
-0.4	+4.3
15.0	14.1
13.9	16.2
13.4	16.1
7.0	7.6
2.3	4.2
19.7	19.1
e 2,590	2,664
	11-13 72.2 72.8 33.6 38.7 46.8% 45.1% 38.3% 37.0% 70.6% 32.5 10.5 -0.4 15.0 13.9 13.4 7.0 2.3 19.7

			G	AWI	 6	1-G <i>F</i>	1 IVI					
OPPONENT	DATE	SCORE	W/L	FG-FGA	PCT	3FG-FGA	PCT	FT-FTA	PCT	REB	ASST	TO
at Ball State	11/13	88-78	L	27-63	.429	7-22	.318	17-24	.708	29	18	9
at #6/4 UNC	11/15	88-77	L	29-67	.433	12-27	.444	7-10	.700	23	14	9
IU-South Bend	11/19	78-56	W	26-51	.510	7-19	.368	19-29	.655	38	13	19
at #2/2 Mich. St.	11/22	90-60	L	21-64	.328	4-23	.174	14-21	.667	31	12	9
at Georgia Southern	11/27	97-89	W	31-55	.564	9-17	.529	26-32	.813	34	23	19
vs. Troy	11/28	80-64	L	23-60	.383	9-27	.333	9-13	.692	31	16	14
vs. ArkFort Smith	n 11/29	86-74	W	35-60	.583	8-17	.471	8-14	.571	34	24	11
at #23/20 Butler *	12/5	84-67	L	24-45	.533	7-15	.467	12-15	.800	20	14	15
at #5/5 Purdue	12/9	86-62	L	19-45	.422	5-18	.278	19-24	.792	28	9	18
Toledo	12/12	81-49	W	31-59	.525	12-23	.522	7-13	.538	34	18	9
Concordia	12/19	83-57	W	33-62	.532	8-19	.421	9-15	.600	45	27	19
at IPFW	12/22	75-72	L	25-50	.500	5-17	.294	17-27	.630	36	9	18
at Akron	12/27	77-57	L	18-40	.450	6-16	.375	15-21	.714	22	5	18
Milwaukee *	12/31	55-54	W	20-51	.392	7-15	.467	8-10	.800	31	10	15
Green Bay *	1/2	64-58	L	18-48	.375	4-17	.235	18-23	.783	31	10	13
at Detroit *	1/8	77-67	L	26-51	.510	7-15	.467	8-11	.727	26	14	17
at Wright St. *	1/10	59-57	L	22-45	.489	9-18	.500	4-7	.571	31	15	19
Youngstown St. *	1/14	70-66	W	25-58	.431	8-18	.444	12-16	.750	35	12	10
Cleveland St. *	1/16	78-71	W	29-51	.569	8-20	.400	12-22	.545	34	20	16
at UIC *	1/21	64-58	W	17-53	.321	4-21	.190	26-34	.765	41	10	14
at Loyola *	1/23	86-67	W	31-60	.517	11-21	.524	13-15	.867	43	19	11
at Milwaukee *	1/29	85-82	L	29-61	.475	12-31	.387	12-20	.600	38	18	8
at Green Bay *	1/31	84-79	W	27-46	.587	11-22	.500	19-25	.760	24	20	12
Wright St. *	2/4	75-71	L	22-53	.415	4-22	.182	23-32	.719	40	10	11

CAME DV CAME

2009-10 TEAM MILESTONES


Most points 97, at Georgia Southern Fewest points 55, Milwaukee Most points allowed 90, at Michigan St. Fewest points allowed 49, Toledo Highest FG percentage .587, at Green Bay Lowest FG percentage .321, at UIC Highest opponent FG percentage .578, at Ball St. Lowest opponent FG percentage .310, Concordia Most three-pointers made 12, three times Most three-pointers attempted 31, at Milwaukee Most three-point makes allowed 13, at Milwaukee Fewest three-point makes allowed 1, Toledo Most free throws made 26, twice Most free throws attempted 34, at UIC Most free throw makes allowed 32, at Ball St. Fewest free throw makes allowed 7, Milwaukee Most rebounds 45, Concordia Most offensive rebounds 19, at UIC Fewest rebounds 20, at Butler Most rebounds allowed 45, at Michigan St. Fewest rebounds allowed 21, at Butler Most assists 27, Concordia Fewest assists 5, at Akron 19, four times Most turnovers Fewest turnovers 8, at Milwaukee 20, at Georgia Southern Most turnovers forced Fewest opponent turnovers 9, five times Most fouls 30, at Ball St. Fewest fouls 12, Cleveland St.

2009-10 INDIVIDUAL MILESTONES

39, Wood at Georgia Southern Most points, game 21, twice (M.R. Wood at GB [2nd]) Most points, half Highest FG% (min. 5 att.) .800, twice (M.R. Johnson at GB) Highest 3PT% (min. 3 att.) 1.000. Johnson at Detroit Highest FT% (min. 4 att.) 1.000, 12 times (M.R. McPherson WSU) Most rebounds 14, Little at Loyola Most assists 7, Kenney vs. Ark.-Fort Smith 7, Johnson at IPFW Most turnovers 5, Johnson at Purdue Most steals Most blocks 3, twice (M.R. Broekhoff CSU) 37, twice (M.R. Johnson at Detroit) Most minutes played

VALPO'S RECORD WHEN...

Shooting better than opp.	9-3
Shooting worse than opp.	2-9
Leading at halftime	9-2
Trailing at halftime	2-11
Outrebounding opp.	6-2
Outrebounded by opp.	5-11
Scoring 75+ points	8-3
Scoring 70-74 points	1-2
Scoring 60-69 points	1-5
Scoring less than 60	1-3
Committing more TOs	7-9
Committing fewer TOs	4-4
Game decided by 5 or less pts.	3-4
Game decided by 6-10 pts.	3-3
Game decided by 11-15 pts.	1-1
Game decided by 15+ pts.	4-5
Making more threes than opp.	5-6



Detroit at Valparaiso Saturday, February 6, 2010 - 1 p.m.

> Men's Baskethall Contact: Aaron Leavitt Aaron.Leavitt@valpo.edu 219.464.6953 (phone) * 219.464.5762 (fax) 1009 Union Street * Valparaiso, IN * 46383 www.valpoathletics.com



#1 **MICHAEL** ROGERS

Guard * Junior * 6'6" Kingston, Jamaica/ Redemption [N.Y.] Christian

- Has appeared in all 24 games this season, making 14 starts
- Ranks seventh in HL-only action (.433) in 3-point percentage
- Posted 11 points, including a pair of 3-pointers, and four rebounds in win 1/21 at UIC
- Surpassed 500-point milestone for his career with a quartet of 3-pointers 1/10 at Wright St., matching season high with 12 points
- Came off bench with 11 points, five rebounds and season-high three assists 12/19 vs. Concordia
- Connected on three trifectas en route to 12 points 12/5 at #23/20 Butler
- Matched career best with four free throws made 11/27 at Georgia Southern

				_		www	vaipoaini	ciics.com	_	_					
Ī	Opponent	Date	GS	Min	FG-FGA	3FG-FGA	FT-FTA	O-D	REB	PF	Α	то	Blk	StI	Pts
	at Ball St.	11/13	*	12	2-3	0-0	2-2	0-2	2	0	1	0	0	1	6
	at #6/4 UNC	11/15	*	20	0-3	0-3	0-0	0-1	1	1	2	0	0	2	0
	IU-South Bend	11/19		20	1-5	1-4	1-2	2-4	6	0	0	2	0	0	4
	at #2/2 MSU	11/22	*	22	2-7	0-4	0-0	3-1	4	1	1	2	0	0	4
	at Ga. Southern	11/27		14	1-2	1-1	4-4	0-1	1	0	0	2	0	1	7
	vs. Troy	11/28		10	0-2	0-2	0-0	0-0	0	0	0	1	0	3	0
	vs. ArkFort Smith	11/29		14	4-4	1-1	0-0	0-1	1	1	1	1	0	0	9
	at #23/20 Butler	12/5		25	4-6	3-4	1-2	1-1	2	2	2	1	1	0	12
	at #5/5 Purdue	12/9		16	3-6	1-3	0-0	0-2	2	3	1	2	0	0	7
	Toledo	12/12		15	3-6	3-4	0-0	2-1	3	0	1	0	0	1	9
	Concordia (Wis.)			21	4-8	2-4	1-2	2-3	5	2	3	2	0	1	11
	at IPFW	12/22		10	1-1	0-0	0-0	1-0	1	4	0	1	1	0	2
	at Akron	12/27		15	0-2	0-1	1-2	0-1	1	2	1	1	0	0	1
	Milwaukee	12/31	*	34	4-10	0-2	0-0	0-2	2	2	1	3	0	1	8
	Green Bay	1/2	*	28	1-4	1-3	0-0	0-1	1	3	1	1	0	0	3
	at Detroit	1/8	*	32	2-6	1-2	0-0	1-2	3	3	1	3	0	0	5
.	at Wright St.	1/10	*	24	4-7	4-6	0-0	1-0	1	1	0	3	0	0	12
	Youngstown St.	1/14	*	28	2-7	0-1	0-0	4-2	6	1	0	0	2	1	4
	Cleveland St.	1/16	*	17	0-3	0-1	1-2	2-1	3	0	1	3	0	0	1
.	at UIC	1/21	*	23	4-7	2-3	1-2	1-3	4	2	0	0	0	1	11
	at Loyola	1/23	*	20	2-4	1-2	0-0	1-1	2	4	0	1	0	0	5
	at Milwaukee	1/29	*	20	2-5	1-4	0-0	0-4	4	3	0	0	0	0	5
	at Green Bay	1/31	*	15	0-2	0-2	0-0	0-1	1	1	1	0	0	1	0
	Wright St.	2/4	*	14	0-1	0-0	0-0	1-1	2	0	0	0	0	0	0
.	2009-2010		24-14	469	46-111	22-57	12-18	22-36		36	18	29	4	13	126
.	Pct./Per Game			19.5	.414	.386	.667		2.4		8.0				5.3
1	CAREER		96 40	1010	204-468	69-209	58-89	98-211	200	123	74	111	11	56	535
	Pct./Per Game		00-49	21.0	.436	.330	.652	30-21	3.6	123	0.9	111	11	30	6.2
	FULFER Gaille			21.0	.430	.550	.032		3.0		0.9				0.2

Points

3Pt Made

FT Made

Season Highs

Points 12, twice (M.R. 1/10/10) 6, twice (M.R. 1/14/10) Rebounds Assists 3, Concordia (12/19/09) 4, six times (M.R. 1/21/10) FG Made 3Pt Made 4. at Wright St. (1/10/10) FT Made 4, at Georgia Southern (11/27/09)

Career Highs 23, Marian (11/15/08) Rebounds 15, Wright St. (1/10/09) 6, Green Bay (1/24/09) Assists FG Made 11, Marian (11/15/08)

5, Wright St. (3/1/08)

4, four times (M.R. 11/27/09)



CORY JOHNSON

Forward * Sr./Jr. * 6'7" **Duluth, Minn/Duluth East** [lowa State]

- Only Crusader to start all 24 games this year
- Ranks among league's best in scoring (15.7, 5th), rebounding (6.0, 8th) and field goal pct. (.576, 2nd), ranking 13th nationally in the latter category
- Has connected at a league-best .636 (14-of-22) clip from 3PT after going 0-for-4 from deep out of league
- Has scored in double figures 21 times, including 20 or more points on seven occasions
- Paced Crusaders in rebounding in 12 games
- Scored 20 points on 8-of-10 shooting and hit goahead 3-pointer 1/31 at Green Bay
- Hit first three 3-pointers of season in 10-of-16 effort en route to career-best 31 points 1/8 at Detroit
- Scored 26 points 11/29 vs. Arkansas-Fort Smith
- Recorded double-double with 16 points and 12 rebounds 11/19 against IU-South Bend


Opponent	Date	GS	Min	FG-FGA	3FG-FGA	FT-FTA	O-D	REB	PF	Α	TO	Blk	Stl	Pts
at Ball St.	11/13	*	35	9-14	0-1	3-8	4-5	9	2	0	2	0	3	21
at #6/4 UNC	11/15	*	29	3-11	0-1	1-1	3-2	5	4	4	3	0	1	7
IU-South Bend	11/19	*	34	6-9	0-0	4-6	4-8	12	2	1	1	2	2	16
at #2/2 MSU	11/22	*	30	6-14	0-1	4-9	1-1	2	1	1	2	0	0	16
at Ga. Southern	11/27	*	16	4-9	0-0	6-7	3-2	5	5	2	2	0	0	14
vs. Troy	11/28	*	23	4-10	0-0	3-4	5-3	8	1	0	1	1	0	11
vs. ArkFort Smith	11/29	*	34	12-16	0-0	2-5	4-5	9	2	2	3	3	0	26
at #23/20 Butler	12/5	*	27	6-8	0-0	5-5	1-4	5	4	2	2	0	0	17
at #5/5 Purdue	12/9	*	27	3-7	0-1	5-6	2-2	4	4	2	2	0	5	11
Toledo	12/12		26	7-10	0-0	1-3	3-6	9	1	1	0	1	3	15
Concordia (Wis.)		*	21	9-13	0-0	2-2	2-3	5	0	1	2	2	2	20
at IPFW	12/22	*	34	7-9	0-0	8-13	4-4	8	4	0	7	0	1	22
at Akron	12/27	*	27	4-6	0-0	3-4	0-2	2	2	0	3	0	1	11
Milwaukee	12/31	*	29	2-8	0-0	1-1	0-5	5	3	0	2	0	2	5
Green Bay	1/2	*	28	3-6	0-0	8-9	1-2	3	5	0	3	1	0	14
at Detroit	1/8	*	37	10-16	3-3	8-10	3-2	5	2	2	1	1	1	31
at Wright St.	1/10	*	33	7-9	2-2	1-3	3-6	9	2	1	5	1	1	17
Youngstown St.	1/14	*	33	4-11	1-2	1-2	1-5	6	1	2	3	0	1	10
Cleveland St.	1/16	*	33	4-7	2-3	5-10	1-6	7	3	0	2	2	1	15
at UIC	1/21	*	32	2-5	0-1	5-6	6-6	12	2	4	6	1	1	9
at Loyola	1/23	*	26	4-10	1-1	3-3	2-2	4	1	5	1	0	0	12
at Milwaukee	1/29	*	30	8-11	2-3	3-6	3-4	7	4	1	2	1	1	21
at Green Bay	1/31	*	32	8-10	3-4	1-2	1-1	2	4	3	3	1	0	20
Wright St.	2/4	*	29	5-9	0-3	6-8	0-2	2	4	0	1	0	0	16
2009-2010 Pct./Per Game		24-24	705 29.4	137-238 .576	14-26 .538	89-133 .669	57-88	145 6.0	63	34 1.4	59	17	26	377 15.7

Season Highs

Points Rebounds 12, twice (M.R. 1/21/10) 5, at Loyola (1/23/10) Assists FG Made 12, vs. Ark.-Fort Smith (11/29/09) 3Pt Made 3, twice (M.R. 1/31/10) FT Made 8, three times (M.R. 1/8/10)

Career Highs (at Valpo)

Points 31, at Detroit (1/8/10) Rebounds 12, twice (M.R. 1/21/10) 5, at Loyola (1/23/10) Assists FG Made 12, vs. Ark.-Fort Smith (11/29/09) 3Pt Made 3, twice (M.R. 1/31/10) FT Made 8, three times (M.R. 1/8/10)



Detroit at Valparaiso Saturday, February 6, 2010 - 1 p.m.

> Men's Basketball Contact: Aaron Leavitt Aaron.Leavitt@valpo.edu 219.464.6953 (phone) * 219.464.5762 (fax) 1009 Union Street * Valparaiso, IN * 46383 www.valpoathletics.com



#5 CAMERON WITT

Forward * Sophomore * 6'9" Launceston, Tasmania, Australia/Launceston

- Has appeared in 22 of Valpo's 24 games this year - Integral part of Crusader win 1/23 at Loyola, scor-
- Integral part of Crusader win 1/23 at Loyola, scoring five points and grabbing a season-best six rebounds in 14 minutes
- Saw 14 minutes of action 1/2 against Green Bay, going for four points and four rebounds
- Played key 11 minutes in first half 12/31 against Milwaukee, tying for team-high honors with five rebounds
- Made first start of season 12/27 at Akron
- Posted season-best six points 11/28 vs. Troy
- Saw a season-high 19 minutes of action 11/15 at #6/4 North Carolina
- Matched career best with four assists against the Tar Heels

							_								
ī	Opponent	Date	GS	Min	FG-FGA	3FG-FGA	FT-FTA		REB	PF	Α	ТО	Blk	StI	Pts
	at Ball St.	11/13		11	0-2	0-1	0-0	0-1	1	4	1	0	0	0	0
	at #6/4 UNC	11/15		19	0-3	0-0	0-0	0-1	1	3	4	1	1	0	0
	IU-South Bend	11/19		2	0-0	0-0	0-0	0-0	0	2	0	2	0	0	0
	at #2/2 MSU	11/22		7	0-2	0-0	0-0	0-0	0	3	0	0	0	0	0
	at Ga. Southern	11/27		13	1-4	0-0	0-0	0-1	1	4	1	1	0	1	2
	vs. Troy	11/28		14	3-6	0-0	0-0	0-3	3	5	2	3	0	0	6
	vs. ArkFort Smith	11/29		2	1-2	0-0	0-0	0-0	0	1	0	0	0	0	2
	at #23/20 Butler	12/5					Die	d Not P	Play						
	at #5/5 Purdue	12/9		11	0-0	0-0	0-0	1-1	2	1	0	2	0	0	0
	Toledo	12/12		14	1-3	0-0	0-0	0-2	2	4	1	1	1	0	2
,	Concordia (Wis.)	12/19		9	1-3	0-0	0-0	1-1	2	4	0	2	0	0	2
	at IPFW ` ´	12/22		1	0-0	0-0	0-0	0-1	1	0	0	0	0	0	0
	at Akron	12/27	*	13	0-1	0-0	0-0	0-1	1	5	0	1	0	0	0
	Milwaukee	12/31		11	1-2	0-0	0-0	3-2	5	1	0	2	1	0	2
	Green Bay	1/2		15	2-4	0-0	0-1	1-3	4	1	0	1	0	0	4
	at Detroit	1/8					Die	d Not P	Play						
	at Wright St.	1/10		5	0-0	0-0	0-0	0-1	1	0	0	0	0	0	0
	Youngstown St.	1/14		6	1-2	0-0	0-0	0-1	1	4	0	0	0	0	2
.	Cleveland St.	1/16		6	1-2	0-0	0-0	1-1	2	0	0	1	0	0	2
	at UIC	1/21		9	0-1	0-0	0-0	0-0	0	2	0	0	0	0	0
	at Loyola	1/23		14	1-2	0-0	3-4	4-2	6	2	0	2	1	0	5
	at Milwaukee	1/29		10	2-3	0-0	1-1	0-1	1	1	0	0	0	0	5
	at Green Bay	1/31		7	0-0	0-0	0-0	0-0	0	1	0	0	1	0	0
١.	Wright St.	2/4		9	2-4	0-0	0-0	1-0	1	3	0	2	0	0	4
	· ·														
.	2009-2010		22-1	208	17-46	0-1	4-6	12-23	35	51	9	21	5	1	38
	Pct./Per Game			9.5	.370	.000	.667		1.6		0.4				1.7
1															
	CAREER		53-10		80-180	3-21	20-38	37-54		116	24	56	18	4	183
	Pct./Per Game			11.8	.444	.143	.526		1.7		0.5				3.5

Season Highs
6, vs. Troy (11/28/09)
6, at Loyola (1/23/10)
4, at North Carolina (11/15/09)
3, vs. Troy (11/28/09)
None
3, at Loyola (1/23/10)

Career Highs

Points 16, Marian (11/15/08)
Rebounds 7, twice (M.R. 2/18/09)
Assists 4, twice (M.R. 11/15/09)
FG Made 8, Marian (11/15/08)
3Pt Made 1, three times (M.R. 2/7/09)
FT Made 3, three times (M.R. 1/23/10)



#10 BRANDON McPHERSON


Guard * 5th/Sr. * 6'1" Indianapolis, Ind./ Lawrence North

- Has appeared in all 24 games this year, making 18 starts
- Fifth-year senior became 29th player in Valpo history to pass 1,000 career points 1/16 against Cleveland St. en route to 21 points on 8-of-11 shooting
- Currently second in league in 3-point percentage (.458)
- Seventh in Crusader history in career 3-point percentage (.422); ninth in 3-pointers made (149)
- Leads team in assists with 2.8/game; 281 career assists ranks 14th in Crusader history
- Has scored in double figures 13 times on the year, including each of the last seven games
- Set a new career high with 25 points 11/19 against IU-South Bend, including five 3-pointers

ı	Opponent	Date	GS	Min	FG-FGA	3FG-FGA	FT-FTA	O-D	REB	PF	Α	TO	Blk	StI	Pts
	at Ball St.	11/13		29	2-7	1-4	6-7	1-2	3	2	6	1	0	0	11
	at #6/4 UNC	11/15	*	31	7-14	4-6	2-2	0-2	2	4	Ō	1	Ō	1	20
	IU-South Bend	11/19	*	28	7-9	5-6	6-8	0-1	1	3	2	4	0	1	25
	at #2/2 MSU	11/22	*	28	3-10	2-5	1-2	0-2	2	4	3	1	0	0	9
	at Ga. Southern	11/27		33	3-7	2-3	2-2	1-2	3	4	6	4	0	2	10
	vs. Troy	11/28		20	2-5	2-5	0-0	0-1	1	1	3	2	0	1	6
	vs. ArkFort Smith			31	6-12	4-8	2-2	0-2	2	2	4	2	0	1	18
	at #23/20 Butler	12/5	*	31	2-6	0-1	2-2	2-0	2	1	3	4	0	2	6
	at #5/5 Purdue	12/9		25	1-2	0-1	2-2	0-0	0	2	1	1	0	0	4
	Toledo	12/12		24	5-13	3-8	2-2	0-1	1	3	3	1	0	0	15
	Concordia (Wis.)			23	3-8	1-3	1-2	0-5	5	4	1	0	1	0	8
	at IPFW	12/22		31	3-10	0-3	2-2	0-1	1	5	2	3	0	0	8
	at Akron	12/27		23	2-4	1-3	3-3	0-2	2	1	0	2	0	0	8
	Milwaukee	12/31		21	1-5	0-1	1-2	0-0	0	2	•	1	1	1	
	Green Bay	1/2		20 21	2-6	1-3	2-2	0-1	1	3	4	1	0	0	7 2
	at Detroit	1/8 1/10	*		1-5 3-6	0-3 1-2	0-0	0-0	1	3 4	1	3	•	_	7
	at Wright St.	1/10	*	26 32	ა-ხ 9-16	1-2 4-6	0-0 0-0	0-1 0-3	3	3	2	0	0	0	22
	Youngstown St. Cleveland St.	1/14	*	32 29	9-16 8-11	4-6 2-4	3-3	0-3	0	2	2	3	0	ა 1	21
	at UIC	1/10	*	29 29	3-6	2-4 0-2	3-3 4-6	2-3	5	1	2	3	0	2	10
	at Lovola	1/23	*	31	4-8	2-4	0-0	0-4	4	1	4	2	0	0	10
	at Milwaukee	1/29	*	29	5-10	5-7	2-3	0-4	3	5	4	1	0	1	17
	at Green Bay	1/31	*	30	4-8	2-4	1-1	0-2	2	0	6	2	0	Ó	11
	Wright St.	2/4	*	27	4-10	2-4	7-7	2-0	2	1	3	3	0	1	17
	Wingine Oc.	_, .			1 10	- '		20	_		Ŭ	Ū	Ŭ	•	
	2009-2010		24-18	652	90-198	44-96	51-60	8-38	46	61	66	45	2	17	275
	Pct./Per Game			27.2	.455	.458	.850		1.9		2.8				11.5
	CAREER Pct./Per Game		121-76	2890 23.9	370-787 .470	149-353 .422	191-244 .783	46-197	7 243 2.0	271	281 2.3	187	12	61	1080 8.9

Season Highs Points 25, IUSB (11/19/09) Rebounds 5, twice (M.R. 1/21/10) Assists 6, three times (M.R. 1/31/10) FG Made 9, Youngstown St. (1/14/10) 3Pt Made 5, twice (M.R. 1/29/10) FT Made 7, Wright St. (2/4/10)

	Career Highs
Points	25, IUSB (11/19/09
Rebounds	6, twice (M.R. 2/1/07
Assists	9, Marquette (11/27/06
FG Made	9, Youngstown St. (1/14/10
Pt Made	5, four times (M.R. 1/29/10
T Made	8, twice (M.R. 12/23/06



Detroit at Valparaiso Saturday, February 6, 2010 - 1 p.m.

Men's Basketball Contact: Aaron Leavitt
Aaron.Leavitt@valpo.edu
219.464.6953 (phone) * 219.464.5762 (fax)
1009 Union Street * Valparaiso, IN * 46383
www.valpoathletics.com



#14 HOWARD LITTLE

Guard * Junior * 6'3" Chicago, III./Stoneridge [Calif.] School

- Has appeared in all 24 of Valpo's games this season, making 12 starts
- Tallied first double-double of his career 1/23 at Loyola, scoring a season-best 15 points and matching his career high with 14 rebounds
- Surpassed 500 points for his career 1/21 at UIC, scoring 14 points and setting a new career high with seven made free throws
- Leads Crusaders in steals (1.3/game); ranks third on squad in rebounding (4.3/game)
- Has scored in double figures seven times on the year
- Posted ten points, five rebounds (including four offensive) and three steals 1/2 against Green Bay
- Scored a season-high 14 points 12/5 at #23/20 Butler, going 6-of-10 from the floor

				wwn	vaipoainie.	1103.00//1							
Opponent Date	GS	Min	FG-FGA	3FG-FGA	FT-FTA	O-D	REB	PF	Α	ТО	Blk	Stl	Pts
at Ball St. 11/13	3 *	20	4-6	2-3	0-0	1-2	3	5	0	1	1	2	10
at #6/4 UNC 11/1!	5 *	15	1-6	0-2	0-0	1-3	4	3	0	1	0	1	2
IU-South Bend 11/19	*	31	5-9	0-2	1-3	1-3	4	2	2	0	1	2	11
at #2/2 MSU 11/2:	2 *	26	1-4	0-1	0-0	5-1	6	1	3	0	0	3	2
at Ga. Southern 11/23	7	24	2-3	0-0	2-3	1-3	4	3	4	2	0	4	6
vs. Troy 11/28	3	13	1-6	0-2	0-0	0-2	2	0	0	1	0	1	2
vs. ArkFort Smith 11/29	9	30	3-7	2-2	2-2	3-2	5	4	3	1	0	2	10
at #23/20 Butler 12/5		31	6-10	0-3	2-4	0-2	2	1	3	1	0	1	14
at #5/5 Purdue 12/9		25	0-3	0-2	1-2	0-3	3	4	0	3	0	1	1
Toledo 12/1:	2 *	24	2-5	1-2	0-0	0-3	3	1	0	0	0	1	5
Concordia (Wis.) 12/1		24	1-4	0-2	0-1	4-2	6	2	5	3	1	0	2
at IPFW 12/2		26	2-5	0-1	1-2	1-6	7	5	0	1	0	1	5
at Akron 12/2		27	2-4	0-1	2-4	1-3	4	2	2	4	0	0	6
Milwaukee 12/3		14	1-3	0-0	0-1	2-2	4	1	0	1	1	0	2
Green Bay 1/2	*	30	4-7	0-2	2-4	4-1	5	5	1	3	0	3	10
at Detroit 1/8	*	20	3-3	0-0	0-0	3-4	7	1	2	1	0	2	6
at Wright St. 1/10		17	1-3	0-1	0-1	1-2	3	3	1	0	0	1	2
Youngstown St. 1/14		20	2-4	0-1	2-4	1-0	1	1	0	0	0	0	6
Cleveland St. 1/16		17	3-4	0-0	0-0	2-1	3	2	5	1	0	0	6
at UIC 1/21		26	3-7	1-3	7-9	3-1	4	3	2	1	0	3	14
at Loyola 1/23		30	7-11	0-1	1-2	4-10	14	1	3	1	0	3	15
at Milwaukee 1/29		25	2-3	1-2	0-1	1-2	3	4	0	0	0	0	5
at Green Bay 1/31		11	0-2	0-2	0-0	0-1	1	5	0	1	0	0	0
Wright St. 2/4		29	2-3	0-1	5-9	3-2	5	2	3	1	0	0	9
0000 0040	04.40		E0 400	7.00	00.50	40.04	400	C4	20	00		24	454
2009-2010 Pct./Per Game	24-12	555 23.1	58-122 .475	7-36 .194	28-52 .538	42-61	103 4.3	61	39 1.6	28	4	31	151 6.3
rct./rer Game		23.1	.475	.194	.536		4.3		1.0				0.3
CAREER	90-43	1793	193-452	53-166	92-167	126-173	299	190	98	101	8	93	531
Pct./Per Game		19.9	.427	.319	.551		3.3		1.1				5.9

	Season Highs
Points	15, at Loyola (1/23/10)
Rebounds	14, at Loyola (1/23/10)
Assists	5, twice (M.R. 1/16/10)
FG Made	7, at Loyola (1/23/10)
3Pt Made	2, twice (M.R. 11/29/09)
FT Made	7, at UIC (1/21/10)

	Career Highs
Points	28, Green Bay (1/24/09)
Rebounds	14, twice (M.R. 1/23/10)
Assists	5, twice (M.R. 1/16/10)
FG Made	9, Green Bay (1/24/09)
3Pt Made	6, Green Bay (1/24/09)
FT Made	7, at UIC (1/21/10)




#20 TOMMY KURTH

Guard * Freshman * 6'1" Osceola, Ind./ Penn

- Freshman has appeared in 23 games this year, starting each of the last 16
- Solid ballhandler is second on team with assist/turnover ratio of 1.70
- Connected on a pair of 3-pointers 1/31 at Green Bay to match season-high six points
- Matched season-best with five assists 1/16 in win over Cleveland State
- Pulled down a career-best six rebounds at IPFW 12/22
- Handed out four assists and registered four steals 12/19 against Concordia
- Knocked down a pair of triples for six points 12/5 at Butler
- Dished out five assists without committing a turnover in first career game 11/13 at Ball State

	Opponent	Date	GS		FG-FGA	3FG-FGA		O-D	REB	PF	Α	TO	Blk	Stl	Pts
	at Ball St.	11/13		21	0-3	0-3	0-0	0-1	1	2	5	0	0	2	0
	at #6/4 UNC	11/15		8	1-1	1-1	0-2	0-0	0	2	0	0	0	0	3
	IU-South Bend	11/19		8	1-1	1-1	0-0	0-1	1	1	0	0	0	0	3
	at #2/2 MSU	11/22		15	0-1	0-1	0-0	0-1	1	3	1	0	1	1	0
	at Ga. Southern	11/27		3	0-0	0-0	0-0	0-0	0	0	0	1	0	0	0
	vs. Troy	11/28		14	0-3	0-2	0-0	0-2	2	1	2	0	0	2	0
	vs. ArkFort Smith							d Not F	Play						
	at #23/20 Butler	12/5		16	2-2	2-2	0-0	0-1	1	3	2	1	0	1	6
	at #5/5 Purdue	12/9	*	26	1-3	0-2	1-1	0-0	0	1	2	2	0	1	3
	Toledo	12/12	*	27	1-1	1-1	1-3	0-4	4	1	2	0	0	1	4
,	Concordia (Wis.)	12/19	*	28	0-0	0-0	0-0	0-3	3	2	4	1	0	4	0
	at IPFW ` ´	12/22	*	27	1-4	1-3	0-0	1-5	6	1	1	2	0	1	3
	at Akron	12/27	*	25	0-1	0-1	0-0	0-1	1	3	0	3	0	1	0
	Milwaukee	12/31	*	21	0-1	0-1	0-0	0-2	2	2	2	0	0	0	0
	Green Bay	1/2	*	20	0-0	0-0	2-3	0-1	1	0	1	0	0	0	2
	at Detroit	1/8	*	28	1-3	1-2	0-0	0-4	4	1	1	1	Õ	1	3
	at Wright St.	1/10	*	20	2-2	0-0	1-1	0-2	2	1	3	2	0	0	5
-	Youngstown St.	1/14	*	24	0-1	0-1	3-4	0-3	3	2	1	2	Õ	2	3
	Cleveland St.	1/16	*	33	1-4	1-4	0-1	0-3	3	2	5	2	Ô	0	3
,	at UIC	1/21	*	24	0-4	0-2	0-0	1-0	1	1	1	3	Õ	Õ	Õ
'	at Loyola	1/23	*	12	0-0	0-0	0-0	0-1	1	1	2	1	Ô	0	0
	at Milwaukee	1/29	*	11	0-3	0-3	0-0	0-1	i	ò	3	ò	Õ	1	Õ
	at Green Bay	1/31	*	22	2-2	2-2	0-0	0-3	3	3	1	2	0	0	6
1	Wright St.	2/4	*	22	0-1	0-1	0-0	0-1	1	5	ó	0	Õ	1	0
	vviigini Ot.	2/7		~~	0 1	0 1	0 0	0 1	'	J	O	O	U		O
	2009-2010		23-16	455	13-41	10-33	8-15	2-40	42	38	39	23	1	19	44
1	Pct./Per Game		20 10	19.8	.317	.303	.533	2 40	1.8	30	1.7	23	•	13	1.9
	i cui ei caille			13.0	.017	.505	.000		1.0		1.7				1.3
7															

Season Highs Points 6, twice (M.R. 1/31/10) Rebounds 6, at IPFW (12/22/09) Assists 5, twice (M.R. 1/16/10) FG Made 2, three times (M.R. 1/31/10) 3Pt Made 2, twice (M.R. 1/31/10) FT Made 3, Youngstown St. (1/14/10)



Detroit at Valparaiso Saturday, February 6, 2010 - 1 p.m.

Men's Basketball Contact: Aaron Leavitt
Aaron.Leavitt@valpo.edu
219.464.6953 (phone) * 219.464.5762 (fax)
1009 Union Street * Valparaiso, IN * 46383
www.valpoathletics.com



#23 MATT KENNEY

Guard * Freshman * 6'3" Mooresville, Ind./ Mooresville

- Has appeared in all 24 games, making five starts
- Leads team with 2.60 assist/turnover ratio and is third on squad with 2.2 assists/game
- Matched season best with 11 points on 4-of-4 shooting and handed out four assists 1/31 in win over GB
- Scored nine points and grabbed career-best four rebounds 1/29 at Milwaukee
- Played career-high 26 minutes 12/31 in win over Milwaukee, scoring ten points on 4-of-5 shooting
- Knocked down three 3-pointers en route to careerhigh 11 points 11/28 vs. Troy
- Registered seven assists without a turnover in win over Arkansas-Fort Smith 11/29

_															
	Opponent	Date	GS	Min	FG-FGA	3FG-FGA	FT-FTA	O-D	REB	PF	Α	TO	Blk	Stl	Pts
	at Ball St.	11/13		20	0-1	0-1	2-3	2-0	2	4	2	1	0	1	2
	at #6/4 UNC	11/15		24	3-6	0-1	2-2	2-1	3	0	3	0	0	2	8
	IU-South Bend	11/19		21	0-5	0-2	0-0	0-2	2	2	1	0	0	1	0
	at #2/2 MSU	11/22		9	0-1	0-1	0-0	0-2	2	1	2	1	0	0	0
	at Ga. Southern	11/27	*	14	1-2	0-1	0-0	0-1	1	0	2	1	0	1	2
	vs. Troy	11/28	*	23	3-5	3-5	2-2	0-0	0	1	2	2	0	0	11
	vs. ArkFort Smith	11/29	*	25	1-3	0-2	0-1	0-3	3	2	7	0	0	2	2
	at #23/20 Butler	12/5	*	19	1-2	1-1	0-0	0-1	1	4	0	1	1	0	3
	at #5/5 Purdue	12/9	*	17	3-5	0-1	3-5	1-2	3	1	2	0	0	0	9
	Toledo	12/12		19	2-5	0-1	1-1	1-2	3	2	2	0	0	1	5
"	Concordia (Wis.)	12/19		15	0-0	0-0	0-0	1-0	1	3	4	1	0	2	0
	at IPFW `	12/22		20	1-2	0-1	0-0	0-2	2	4	1	0	0	1	2
	at Akron	12/27		14	1-2	1-1	4-4	0-1	1	0	1	0	0	1	7
	Milwaukee	12/31		26	4-5	2-3	0-0	1-1	2	3	2	2	1	2	10
	Green Bay	1/2		14	0-4	0-3	0-0	0-0	0	2	2	0	0	0	0
	at Detroit	1/8		26	2-6	1-3	0-0	0-2	2	2	4	0	0	2	5
	at Wright St.	1/10		26	1-6	1-4	0-0	0-3	3	2	3	6	0	0	3
	Youngstown St.	1/14		7	0-2	0-1	0-0	0-0	0	1	0	0	1	0	0
is	Cleveland St.	1/16		8	0-0	0-0	0-2	0-1	1	0	2	0	0	0	0
	at UIC	1/21		8	0-2	0-2	0-1	0-0	0	0	1	0	0	0	0
	at Loyola	1/23		21	2-4	1-3	0-0	0-0	0	1	1	2	0	1	5
t-	at Milwaukee	1/29		22	3-6	1-3	2-4	2-2	4	3	3	1	1	0	9
В	at Green Bay	1/31		24	4-4	1-1	2-4	0-2	2	3	4	0	1	0	11
ט	Wright St.	2/4		14	0-3	0-2	0-0	0-1	1	1	1	2	0	0	0
ır															
	2009-2010		24-5	436	32-81	12-43	18-29	10-29	39	42	52	20	5	17	94
,	Pct./Per Game			18.2	.395	.279	.621		1.6		2.2				3.9
1-															

| Season Highs | Points | 11, twice (M.R. 1/31/10) | Rebounds | 4, at Milwaukee (1/29/10) | Assists | 7, vs. Ark.-Fort Smith (11/29/09) | FG Made | 4, twice (M.R. 1/31/10) | 3Pt Made | 3, vs. Troy (11/28/09) | FT Made | 4, at Akron (12/27/09) |



#32 BRANDON WOOD

Guard * Jr./So. * 6'2" Kokomo, Ind./Kokomo [Highland C.C./Southern III.]

- Transfer has started 23 of 24 games this year
- Leads Horizon League and team with 18.6 points/game
- Scored in double figures 22 times and surpassed 20 points on ten occasions
- Has paced Valpo in the scoring column in 14 games
- Hit season-best 11 free throws 1/31 at Green Bay while scoring 26 points in win
- Scored 20 points while also matching career best with six assists and grabbing six rebounds 1/14 in win over YSU
- Set a new Crusader D-I record with 39 points 11/27 at Georgia Southern, going 13-of-18 from the floor and 10-of-12 from the foul line
- Posted 30 points, including six 3-pointers, 11/15 at #6/4 North Carolina

Opponent	Date	GS	Min	FG-FGA	3FG-FGA	FT-FTA	O-D	REB	PF	Α	ТО	Blk	StI	Pts
- -	11/13	*	30	9-23	3-6	4-4	4-1	5	3	2	3	0	1	25
	11/15	*	34	12-19	6-10	0-1	0-1	1	4	0	2	1	2	30
	11/19	*	23	4-10	0-3	4-6	1-2	3	1	0	2	0	0	12
	11/22	*	31	7-18	1-6	9-10	0-2	2	i	Õ	3	Õ	2	24
	11/27	*	36	13-18	3-7	10-12	1-8	9	0	3	4	0	3	39
	11/28	*	29	6-14	4-9	3-4	2-2	4	2	Ō	1	Ö	Ö	19
vs. ArkFort Smith	11/29	*	34	5-8	0-2	2-4	1-6	7	2	3	1	0	2	12
at #23/20 Butler	12/5	*	27	2-6	1-3	2-2	0-1	1	5	2	3	0	0	7
at #5/5 Purdue	12/9		32	6-14	3-4	6-6	2-7	9	2	1	4	1	0	21
Toledo	12/12	*	28	5-10	1-3	2-4	0-5	5	2	6	3	0	1	13
Concordia (Wis.)	12/19	*	27	8-13	1-3	4-5	1-5	6	0	6	4	0	0	21
at IPFW	12/22	*	31	9-16	4-7	1-4	2-4	6	3	1	3	0	1	23
	12/27	*	33	7-17	3-8	1-2	1-4	5	2	0	3	0	1	18
Milwaukee	12/31	*	37	6-15	4-7	6-6	0-5	5	0	2	3	0	2	22
Green Bay	1/2	*	36	6-14	2-3	4-4	0-8	8	3	1	4	0	2	18
at Detroit	1/8	*	27	6-10	1-1	0-1	0-2	2	5	3	6	0	2	13
at Wright St.	1/10	*	34	2-8	0-0	2-2	1-4	5	1	5	1	0	0	6
	1/14	*	35	6-13	2-4	6-6	2-4	6	3	6	4	0	0	20
Cleveland St.	1/16	*	34	6-12	2-5	3-4	0-4	4	1	2	0	0	0	17
at UIC	1/21	*	32	5-17	1-5	5-6	0-2	2	1	0	2	0	1	16
at Loyola	1/23	*	25	5-11	0-2	4-4	3-3	6	1	4	1	1	0	14
at Milwaukee	1/29	*	33	4-13	0-3	4-4	2-6	8	2	6	3	0	1	12
at Green Bay	1/31	*	32	7-13	1-4	11-13	0-4	4	3	2	2	1	2	26
Wright St.	2/4	*	31	7-16	1-6	3-5	2-7	9	3	3	2	0	2	18
2009-2010 Pct./Per Game		24-23	751 31.3	153-328 .466	44-111 .396	96-119 .807	25-97	122 5.1	50	58 2.4	64	4	25	446 18.6

Season Highs

 Points
 39, at Georgia Southern (11/27/09)

 Rebounds
 9, three times (M.R. 2/4/10)

 Assists
 6, four times (M.R. 1/29/10)

 FG Made
 13, at Georgia Southern (11/27/09)

 3Pt Made
 6, at North Carolina (11/15/09)

 FT Made
 11, at Green Bay (1/31/10)

Career Highs (at Valpo)

 Points
 39, at Georgia Southern (11/27/09)


 Rebounds
 9, three times (M.R. 2/4/10)

 Assists
 6, four times (M.R. 1/29/10)

 FG Made
 13, at Georgia Southern (11/27/09)

 3Pt Made
 6, at North Carolina (11/15/09)

 FT Made
 11, at Green Bay (1/31/10)



Detroit at Valparaiso Saturday, February 6, 2010 - 1 p.m.

Men's Baskethall Contact: Aaron Leavitt
Aaron.Leavitt@valpo.edu
219.464.6953 (phone) * 219.464.5762 (fax)
1009 Union Street * Valparaiso, IN * 46383
www.valpoathletics.com



#45 RYAN BROEKHOFF

Guard * Freshman * 6'6" Frankston, Victoria, Australia/ Australian Institute of Sport

- Has played in all 24 games this season, starting six times
- Has scored in double figures five times this year
- Ranks eighth in Horizon League in 3-pt pct. (.411)
- Led all players and shattered career high with 13 rebounds last time out against Wright St.
- Connected on career-best six 3-pointers 1/23 at Loyola, pacing Crusaders with 20 points
- Put together best all-around game of season 1/16 in win over CSU, going for 13 points, eight rebounds, three assists and three blocked shots
- Connected on four trifectas en route to 17 points and eight rebounds against Concordia 12/19
- Scored 14 points, including three triples, at Georgia Southern 11/27

Ī	Opponent	Date	GS		FG-FGA	3FG-FGA			REB	PF	Α	ТО	Blk	Stl	Pts
	at Ball St.	11/13		9	1-4	1-3	0-0	0-0	0	1	0	0	1	1	3
	at #6/4 UNC	11/15		11	2-2	1-1	2-2	0-1	1	0	1	1	0	1	7
	IU-South Bend	11/19	*	12	0-1	0-1	0-0	0-2	2	0	2	2	0	0	0
	at #2/2 MSU	11/22		16	1-4	1-4	0-0	0-1	1	1	1	0	0	1	3
	at Ga. Southern	11/27	*	25	5-7	3-5	1-2	1-4	5	2	2	0	0	0	14
	vs. Troy	11/28	*	13	1-4	0-1	0-0	2-0	2	1	1	0	0	0	2
	vs. ArkFort Smith	11/29	*	6	1-5	0-1	0-0	1-0	1	0	1	0	0	0	2
	at #23/20 Butler	12/5	*	14	1-3	0-1	0-0	1-1	2	4	0	1	0	1	2
	at #5/5 Purdue	12/9	*	10	2-5	1-4	0-0	1-1	2	1	0	1	0	0	5
	Toledo	12/12		8	3-4	3-4	0-0	0-2	2	2	0	1	0	0	9
	Concordia (Wis.)	12/19		17	6-12	4-7	1-2	3-5	8	2	1	1	1	0	17
	at IPFW `	12/22		20	1-3	0-2	5-6	1-1	2	1	4	0	1	2	7
1	at Akron	12/27		17	2-3	1-1	0-0	1-0	1	1	1	1	0	0	5
	Milwaukee	12/31		7	1-2	1-1	0-0	0-0	0	0	0	1	1	1	3
	Green Bay	1/2		9	0-3	0-3	0-0	0-3	3	1	0	0	0	0	0
	at Detroit	1/8		6	0-1	0-1	0-0	1-1	2	1	0	0	0	0	0
	at Wright St.	1/10		15	2-4	1-3	0-0	1-1	2	0	1	0	0	0	5
-	Youngstown St.	1/14		15	1-2	1-2	0-0	2-3	5	1	1	1	0	0	3
	Cleveland St.	1/16		23	6-8	1-3	0-0	2-6	8	2	3	4	3	1	13
	at UIC	1/21		17	0-4	0-3	4-4	4-5	9	2	0	1	0	1	4
	at Loyola	1/23		18	6-9	6-8	2-2	0-3	3	1	0	0	0	2	20
	at Milwaukee	1/29		20	3-7	2-6	0-1	2-3	5	3	1	1	2	0	8
	at Green Bay	1/31		25	2-5	2-3	4-5	1-3	4	4	3	1	2	0	10
'	Wright St.	2/4		25	2-6	1-5	2-3	5-8	13	3	0	0	0	1	7
.	2009-2010		24-6	358	49-108	30-73	21-27	29-54		34	23	17	11	12	149
	Pct./Per Game			14.9	.454	.411	.778		3.5		1.0				6.2

	Season Highs
Points	20, at Loyola (1/23/10)
Rebounds	13, Wright St. (2/4/10)
Assists	4, at IPFW (12/22/09)
FG Made	6, three times (M.R. 1/23/10)
3Pt Made	6, at Loyola (1/23/10)
FT Made	5, at IPFW (12/22/09)

	Career Highs
Points	20, at Loyola (1/23/10)
Rebounds	13, Wright St. (2/4/10)
Assists	4, at IPFW (12/22/09)
FG Made	6, three times (M.R. 1/23/10)
3Pt Made	6, at Loyola (1/23/10)
FT Made	5, at IPFW (12/22/09)

#42



#33 CHRIS HALVORSEN

Forward * Freshman * 6'8"
St. Paul, Minn./
Henry Sibley

- Has appeared in eight games this year for the Crusaders
- Connected on both shot attempts for four points against Toledo 12/12
- Has registered a pair of rebounds on three occasions, most recently in win over Concordia 12/19

Points

Assists

FG Made

3Pt Made

FT Made

Rebounds

- Handed out two assists twice this year



MILOS MILOSEVIC

Forward * Sophomore * 6'7"
Bar, Montenegro/Oakmont (Calif.) H.S.
[Yuba College]

- Has seen action in 13 games during first year in Crusader uniform
- Connected on only shot attempt in three minutes 1/8 at Detroit
- Broken into the scoring column five times, including four points 11/28 vs. Troy in a career-high 13 minutes
- Also pulled down three rebounds against the Trojans

3, vs. Troy (11/28/09)

- Registered a pair of assists in win over IU-South Bend 11/19

	Season Highs
Points	4, Toledo (12/1
Rebounds	2, three times (M.R. 12/1

Assists FG Made 3Pt Made FT Made 4, Toledo (12/12/09) 2, three times (M.R. 12/19/09) 2, twice (M.R. 12/19/09) 2, Toledo (12/12/09) None 1, three times (M.R. 12/27/09)

Career Highs

4, Toledo (12/12/09)
2, three times (M.R. 12/19/09)
2, twice (M.R. 12/19/09)
2, Toledo (12/12/09)
None

1, three times (M.R. 12/27/09)

 Assists
 2, IUSB (11/19/09)

 FG Made
 2, vs. Troy (11/28/09)

 3Pt Made
 None

 FT Made
 1, at Georgia Southern (11/27/09)


Points

Rebounds

Season Highs

Career Highs (at Valpo)

Points 4, vs. Troy (11/28/09)
Rebounds 3, vs. Troy (11/28/09)
Assists 2, IUSB (11/19/09)
FG Made 2, vs. Troy (11/28/09)
None
FT Made 1, at Georgia Southern (11/27/09)



Detroit at Valparaiso Saturday, February 6, 2010 - 1 p.m.

> Men's Basketball Contact: Aaron Leavitt Aaron.Leavitt@valpo.edu 219.464.6953 (phone) * 219.464.5762 (fax) 1009 Union Street * Valparaiso, IN * 46383 nnw.valpoathletics.com



#3 HRVOJE VUCIC

Center * Freshman * 7'1" Split, Croatia/ Faust Vrancic

- Has not played in a game this season in anticipation of using year as a redshirt season.
- Played basketball in Croatia for Cibona Zagreb, playing for squad in Nike International Junior Tournament each of the last two years
- Averaged 7.8 points and 4.0 rebounds per game in the 2008 tournament, including a 21-point, eightrebound effort in win over Eldo Caserta



#11 NICK SHELTON

Guard * Sophomore * 5'11" Frankenmuth, Mich./ Frankenmuth

- Walk-on has made eight appearances this year for Valpo
- Scored first career field goal at #2/2 Michigan State 11/22
- Handed out first career assist in win over Toledo 12/12
- Came up with an offensive rebound and a steal 12/19 against Concordia

#15 ERIK BUGGS

Guard * Sophomore * 5'10" Memphis, Tenn./ Mitchell

- Appeared in six of season's first seven games, making one start, before announcing intention to sit out remainder of season in anticipation of applying for Medical Hardship Waiver due to injury
- Started win over Arkansas-Fort Smith 11/29, registering three points, three rebounds and three assists
- Handed out season-best four assists vs. Troy 11/28
- Scored season-high five points against IU-South Bend 11/19

Career Highs Points 2, twice (M.R. 11/22/09) Rebounds 1 six times (M.R. 12/19/09)

 Rebounds
 1, six times (M.R. 12/19/09)

 Assists
 1, Toledo (12/12/09)

 FG Made
 1, at Michigan St. (11/22/09)

 3Pt Made
 None

 FT Made
 2, Detroit (1/8/09)

Season Highs 5, IUSB (11/19/09)

Points

 Rebounds
 3, vs. Ark.-Fort Smith (11/29/09)

 Assists
 4, vs. Troy (11/28/09)

 FG Made
 1, three times (M.R. 11/29/09)

 FT Made
 3, IUSB (11/19/09)

Career Highs

 Points
 16, vs. San Diego (11/21/08)

 Rebounds
 7, Milwaukee (1/22/09)

 Assists
 8, at UCF (12/22/08)

 FG Made
 6, three times (M.R. 1/22/09)

 3Pt Made
 3, vs. San Diego (11/21/08)

 FT Made
 4, UCF (11/18/08)

2009-2010 Valparaiso Men's Basketball Valparaiso Combined Team Statistics (as of Feb 05, 2010) All games

RECORD:	OVERALL	HOME	AWAY	NEUTRAL
ALL GAMES	11-13	6-2	4-10	1-1
CONFERENCE	6-6	3-2	3-4	0-0
NON-CONFERENCE	5-7	3-0	1-6	1-1

					Total		3-Poir	nt	F-Thro	W		Rebounds		Rebounds		Rebounds		Rebounds							
##	Player	gp-gs	min	avg	fg-fga	fg%	3fg-fga	3fg%	ft-fta	ft%	off	def	tot	avg	pf	dq	а	to	blk	stl	pts	avg			
32	WOOD, Brandon	24-23	751	31.3	153-328	.466	44-111	.396	96-119	.807	25	97	122	5.1	50	2	58	64	4	25	446	18.6			
04	JOHNSON, Cory	24-24	705	29.4	137-238	.576	14-26	.538	89-133	.669	57	88	145	6.0	63	2	34	59	17	26	377	15.7			
10	McPHERSON, Brando	24-18	652	27.2	90-198	.455	44-96	.458	51-60	.850	8	38	46	1.9	61	2	66	45	2	17	275	11.5			
14	LITTLE, Howard	24-12	555	23.1	58-122	.475	7-36	.194	28-52	.538	42	61	103	4.3	61	4	39	28	4	31	151	6.3			
45	BROEKHOFF, Ryan	24-6	358	14.9	49-108	.454	30-73	.411	21-27	.778	29	54	83	3.5	34	0	23	17	11	12	149	6.2			
01	ROGERS, Michael	24-14	469	19.5	46-111	.414	22-57	.386	12-18	.667	22	36	58	2.4	36	0	18	29	4	13	126	5.3			
23	KENNEY, Matt	24-5	436	18.2	32-81	.395	12-43	.279	18-29	.621	10	29	39	1.6	42	0	52	20	5	17	94	3.9			
20	KURTH, Tommy	23-16	455	19.8	13-41	.317	10-33	.303	8-15	.533	2	40	42	1.8	38	1	39	23	1	19	44	1.9			
05	WITT, Cameron	22-1	208	9.5	17-46	.370	0-1	.000	4-6	.667	12	23	35	1.6	51	2	9	21	5	1	38	1.7			
15	BUGGS, Erik	6-1	80	13.3	3-5	.600	1-3	.333	3-4	.750	0	7	7	1.2	15	2	13	10	0	4	10	1.7			
42	MILOSEVIC, Milos	13-0	77	5.9	6-14	.429	0-1	.000	1-2	.500	2	10	12	0.9	16	0	3	5	1	1	13	1.0			
33	HALVORSEN, Chris	9-0	40	4.4	3-4	.750	0-0	.000	3-7	.429	1	5	6	0.7	4	0	5	4	0	1	9	1.0			
11	SHELTON, Nick	8-0	14	1.8	1-2	.500	0-0	.000	0-1	.000	1	0	1	0.1	0	0	1	3	0	1	2	0.3			
	Team										40	40	80		1			5							
	Total	24	4800		608-1298	.468	184-480	.383	334-473	.706	251	528	779	32.5	472	15	360	333	54	168	1734	72.2			
	Opponents	24	4800		586-1300	.451	172-465	.370	402-585	.687	280	509	789	32.9	420	-	324	321	83	160	1748	72.8			

TEAM STATISTICS	VALPO	OPP	_	Date	Opponent		Score	Att.
SCORING	1734	1748		11/13/09	at Ball State	L	78-88	4175
Points per game	72.2	72.8		11/15/09	at #6/4 North Carolina	L	77-88	17020
Scoring margin	-0.6	-		11/19/09	IU-SOUTH BEND	W	78-56	2468
FIELD GOALS-ATT	608-1298	586-1300	!	11/22/09	at #2/2 Michigan State	L	60-90	14759
Field goal pct	.468	.451	!	11/27/09	at Georgia Southern	W	97-89	1587
3 POINT FG-ATT	184-480	172-465	!	11/28/09	vs Troy	L	64-80	598
3-point FG pct	.383	.370	!	11/29/09	vs Arkansas-Fort Smith	W	86-74	564
3-pt FG made per game	7.7	7.2	*	12/05/09	at #23/20 Butler	L	67-84	6125
FREE THROWS-ATT	334-473	402-585		12/09/09	at #5/5 Purdue	L	62-86	14034
Free throw pct	.706	.687		12/12/09	TOLEDO	W	81-49	3278
F-Throws made per game	13.9	16.8		12/19/09	CONCORDIA (WIS.)	W	83-57	2423
REBOUNDS	779	789		12/22/09	at IPFW	L	72-75	1891
Rebounds per game	32.5	32.9		12/27/09	at Akron	L	57-77	2825
Rebounding margin	-0.4	-	*	12/31/09	MILWAUKEE	W	55-54	2388
ASSISTS	360	324	*	01/02/10	GREEN BAY	L	58-64	2762
Assists per game	15.0	13.5	*	01/08/10	at Detroit	L	67-77	2277
TURNOVERS	333	321	*	01/10/10	at Wright State	L	57-59	4526
Turnovers per game	13.9	13.4	*	01/14/10	YOUNGSTOWN STATE	W	70-66	2489
Turnover margin	-0.5	-	*	01/16/10	CLEVELAND STATE	W	78-71	2377
Assist/turnover ratio	1.1	1.0	*	01/21/10	at UIC	W	64-58	3475
STEALS	168	160	*	01/23/10	at Loyola	W	86-67	3725
Steals per game	7.0	6.7	*	01/29/10	at Milwaukee	L	82-85	3127
BLOCKS	54	83	*	01/31/10	at Green Bay	W	84-79	4081
Blocks per game	2.3	3.5	*	02/04/10	WRIGHT STATE	L	71-75	2535
ATTENDANCE	20720	84789						
Home games-Avg/Game	8-2590	14-5973	!	= Legends CI	assic (Host sites/Statesboro, Ga.)			
Neutral site-Avg/Game	-	2-581		= Conference				

Score by Periods	1st	2nd	Totals
Valparaiso	807	927	1734
Opponents	806	942	1748

2009-2010 Valparaiso Men's Basketball Valparaiso Combined Team Statistics (as of Feb 05, 2010) Conference games

RECORD:	OVERALL	HOME	AWAY	NEUTRAL
ALL GAMES	6-6	3-2	3-4	0-0
CONFERENCE	6-6	3-2	3-4	0-0
NON-CONFERENCE	0-0	0-0	0-0	0-0

					Total		3-Poi	nt	F-Thro	w	Rebounds		Rebounds									
##	Player	gp-gs	min	avg	fg-fga	fg%	3fg-fga	3fg%	ft-fta	ft%	off	def	tot	avg	pf	dq	а	to	blk	stl	pts	avg
32	WOOD, Brandon	12-12	383	31.9	62-148	.419	15-43	.349	50-57	.877	10	50	60	5.0	28	2	36	31	2	12	189	15.8
04	JOHNSON, Cory	12-12	369	30.8	63-110	.573	14-22	.636	47-65	.723	22	45	67	5.6	35	1	20	31	8	8	187	15.6
10	McPHERSON, Brando	12-9	326	27.2	46-97	.474	19-41	.463	22-26	.846	6	17	23	1.9	26	1	35	23	1	11	133	11.1
14	LITTLE, Howard	12-3	270	22.5	34-60	.567	2-16	.125	19-35	.543	24	28	52	4.3	29	2	20	11	1	13	89	7.4
45	BROEKHOFF, Ryan	12-1	194	16.2	24-54	.444	15-39	.385	12-15	.800	19	37	56	4.7	22	0	9	10	8	7	75	6.3
01	ROGERS, Michael	12-11	280	23.3	25-62	.403	13-30	.433	3-6	.500	12	19	31	2.6	22	0	7	15	3	4	66	5.5
23	KENNEY, Matt	12-1	215	17.9	17-44	.386	8-26	.308	4-11	.364	3	13	16	1.3	22	0	23	14	5	5	46	3.8
05	WITT, Cameron	10-0	92	9.2	10-20	.500	0-0	.000	4-6	.667	10	11	21	2.1	15	0	0	8	3	0	24	2.4
20	KURTH, Tommy	12-11	253	21.1	8-23	.348	6-18	.333	6-9	.667	1	22	23	1.9	21	1	22	14	0	6	28	2.3
42	MILOSEVIC, Milos	4-0	15	3.8	1-3	.333	0-0	.000	0-0	.000	1	2	3	0.8	3	0	0	3	0	0	2	0.5
11	SHELTON, Nick	1-0	1	1.0	0-1	.000	0-0	.000	0-0	.000	0	0	0	0.0	0	0	0	0	0	0	0	0.0
33	HALVORSEN, Chris	1-0	2	2.0	0-0	.000	0-0	.000	0-0	.000	0	0	0	0.0	0	0	0	0	0	1	0	0.0
	Team										21	21	42					1				
	Total	12	2400		290-622	.466	92-235	.391	167-230	.726	129	265	394	32.8	223	7	172	161	31	67	839	69.9
	Opponents	12	2400		274-640	.428	94-264	.356	197-278	.709	146	235	381	31.8	204	-	151	141	38	80	839	69.9

TEAM STATISTICS	VALPO	OPP
SCORING	839	839
Points per game	69.9	69.9
Scoring margin	+0.0	-
FIELD GOALS-ATT	290-622	274-640
Field goal pct	.466	.428
3 POINT FG-ATT	92-235	94-264
3-point FG pct	.391	.356
3-pt FG made per game	7.7	7.8
FREE THROWS-ATT	167-230	197-278
Free throw pct	.726	.709
F-Throws made per game	13.9	16.4
REBOUNDS	394	381
Rebounds per game	32.8	31.8
Rebounding margin	+1.1	-
ASSISTS	172	151
Assists per game	14.3	12.6
TURNOVERS	161	141
Turnovers per game	13.4	11.8
Turnover margin	-1.7	-
Assist/turnover ratio	1.1	1.1
STEALS	67	80
Steals per game	5.6	6.7
BLOCKS	31	38
Blocks per game	2.6	3.2
ATTENDANCE	12551	27336
Home games-Avg/Game	5-2510	7-3905
Neutral site-Avg/Game	-	0-0

Score by Periods	1st	2nd	Totals
Valparaiso	395	444	839
Opponents	370	469	839

	Date	Opponent		Score	Att.
*	12/05/09	at #23/20 Butler	L	67-84	6125
*	12/31/09	MILWAUKEE	W	55-54	2388
*	01/02/10	GREEN BAY	L	58-64	2762
*	01/08/10	at Detroit	L	67-77	2277
*	01/10/10	at Wright State	L	57-59	4526
*	01/14/10	YOUNGSTOWN STATE	W	70-66	2489
*	01/16/10	CLEVELAND STATE	W	78-71	2377
*	01/21/10	at UIC	W	64-58	3475
*	01/23/10	at Loyola	W	86-67	3725
*	01/29/10	at Milwaukee	L	82-85	3127
*	01/31/10	at Green Bay	W	84-79	4081
*	02/04/10	WRIGHT STATE	L	71-75	2535

^{! =} Legends Classic (Host sites/Statesboro, Ga.)
* = Conference game

Official Basketball Box Score -- Game Totals -- Final Statistics Wright State vs Valparaiso 02/04/10 7:05 p.m. at Valparaiso, Ind. (ARC)

Wright State 75 • 15-8, 8-4

			Total	Total 3-Ptr Rebounds											
##	Player		FG-FGA	FG-FGA	FT-FTA	Off	Def	Tot	PF	TP	Α	TO	Blk	Stl	Min
11	EVANS, N'Gai	f	6-10	2-2	4-6	1	1	2	2	18	3	3	0	2	37
40	THOMAS, Ronnie	f	4-9	0-3	0-2	2	2	4	4	8	1	1	0	1	20
05	COOPERWOOD, Cory	g	3-5	0-0	1-2	1	5	6	4	7	3	1	0	1	21
32	BROWN, Todd	g	4-8	3-5	1-4	0	3	3	3	12	3	1	0	0	33
44	DUGGINS, Vaughn	g	5-11	2-4	5-5	2	2	4	2	17	2	0	0	1	30
03	TABLER, Troy		2-5	2-4	2-2	0	1	1	0	8	2	1	0	0	22
14	LAND, Cooper		2-3	1-2	0-0	0	3	3	5	5	1	1	0	0	16
24	DARKWA, Paul		0-1	0-0	0-0	0	1	1	0	0	0	0	0	0	5
30	GROTE, Scott		0-2	0-0	0-0	2	2	4	3	0	1	1	0	0	14
31	CARTHARN, Darian		0-0	0-0	0-0	0	0	0	0	0	0	0	0	0	2
	Team					0	0	0							
	Totals		26-54	10-20	13-21	8	20	28	23	75	16	9	0	5	200

FG % 1st Half: 12-25 48.0% 2nd half: 14-29 48.3% 48.1% Game: 26-54 63.6% 33.3% Game: 10-20 50.0% 3FG % 1st Half: 7-11 2nd half: 3-9 FT % 1st Half: 0.0% 2nd half: 13-19 68.4% Game: 13-21 61.9%

Deadball Rebounds 4

4

Valparaiso 71 • 11-13, 6-6

			Total	3-Ptr	tr Rebounds										
##	Player		FG-FGA	FG-FGA	FT-FTA	Off	Def	Tot	PF	TP	Α	ТО	Blk	Stl	Min
04	JOHNSON, Cory	f	5-9	0-3	6-8	0	2	2	4	16	0	1	0	0	29
01	ROGERS, Michael	g	0-1	0-0	0-0	1	1	2	0	0	0	0	0	0	14
10	McPHERSON, Brandon	g	4-10	2-4	7-7	2	0	2	1	17	3	3	0	1	27
20	KURTH, Tommy	g	0-1	0-1	0-0	0	1	1	5	0	0	0	0	1	22
32	WOOD, Brandon	g	7-16	1-6	3-5	2	7	9	3	18	3	2	0	2	31
05	WITT, Cameron		2-4	0-0	0-0	1	0	1	3	4	0	2	0	0	9
14	LITTLE, Howard		2-3	0-1	5-9	3	2	5	2	9	3	1	0	0	29
23	KENNEY, Matt		0-3	0-2	0-0	0	1	1	1	0	1	2	0	0	14
45	BROEKHOFF, Ryan		2-6	1-5	2-3	5	8	13	3	7	0	0	0	1	25
	Team					2	2	4							
	Totals		22-53	4-22	23-32	16	24	40	22	71	10	11	0	5	200

FG % 1st Half: 32.0% 50.0% Game: 22-53 8-25 2nd half: 14-28 41.5% Deadball Rebounds 3FG % 1st Half: 0-9 0.0% 2nd half: 4-13 30.8% Game: 4-22 18.2% FT % 1st Half: 5-11 45.5% 2nd half: 18-21 85.7% Game: 23-32 71.9%

Officials: Rick Hartzell, Tom O'Neill, Bryan Anslinger Technical fouls: Wright State-None. Valparaiso-None.

Attendance: 2535

Score by periods	1st	2nd	Total
Wright State	31	44	75
Valparaiso	21	50	71

In Off 2nd Fast **Points** Paint T/O Chance Break Bench WSU 20 10 8 2 13 VALPO 13 13 6 20

Last FG - WSU 2nd-01:01, VALPO 2nd-00:11. Largest lead - WSU by 15 1st-02:41, VALPO by 2 1st-12:23.

Score tied - 4 times. Lead changed - 10 times.

2009-2010 Valparaiso Men's Basketball Valparaiso Points-Rebounds-Assists (as of Feb 05, 2010) All games

				01	04	05	10	11	14	15
Opponent	Date	Score		ROGERS,MIC	JOHNSON,CO	WITT,CAMER	MCPHERSON,	SHELTON,NI	LITTLE,HOW	BUGGS,ERIK
at Ball State	11/13/09	78-88	L	6-2-1	21-9-0	0-1-1	11-3-6	DNP	10-3-0	0-0-1
at #6/4 North Carolina	11/15/09	77-88	L	0-1-2	7-5-4	0-1-4	20-2-0	DNP	2-4-0	0-0-0
IU-SOUTH BEND	11/19/09	78-56	W	4-6-0	16-12-1	0-0-0	25-1-2	0-0-0	11-4-2	5-2-3
at #2/2 Michigan State	11/22/09	60-90	L	4-4-1	16-2-1	0-0-0	9-2-3	2-0-0	2-6-3	DNP
at Georgia Southern	11/27/09	97-89	W	7-1-0	14-5-2	2-1-1	10-3-6	DNP	6-4-4	0-0-2
vs Troy	11/28/09	64-80	L	0-0-0	11-8-0	6-3-2	6-1-3	0-0-0	2-2-0	2-2-4
vs Arkansas-Fort Smith	11/29/09	86-74	W	9-1-1	26-9-2	2-0-0	18-2-4	DNP	10-5-3	3-3-3
at #23/20 Butler	12/05/09	67-84	L	12-2-2	17-5-2	DNP	6-2-3	DNP	14-2-3	DNP
at #5/5 Purdue	12/09/09	62-86	L	7-2-1	11-4-2	0-2-0	4-0-1	0-0-0	1-3-0	DNP
TOLEDO	12/12/09	81-49	W	9-3-1	15-9-1	2-2-1	15-1-3	0-0-1	5-3-0	DNP
CONCORDIA (WIS.)	12/19/09	83-57	W	11-5-3	20-5-1	2-2-0	8-5-1	0-1-0	2-6-5	DNP
at IPFW	12/22/09	72-75	L	2-1-0	22-8-0	0-1-0	8-1-2	DNP	5-7-0	DNP
at Akron	12/27/09	57-77	L	1-1-1	11-2-0	0-1-0	8-2-0	0-0-0	6-4-2	DNP
MILWAUKEE	12/31/09	55-54	W	8-2-1	5-5-0	2-5-0	3-0-3	DNP	2-4-0	DNP
GREEN BAY	01/02/10	58-64	L	3-1-1	14-3-0	4-4-0	7-1-4	DNP	10-5-1	DNP
at Detroit	01/08/10	67-77	L	5-3-1	31-5-2	DNP	2-0-1	DNP	6-7-2	DNP
at Wright State	01/10/10	57-59	L	12-1-0	17-9-1	0-1-0	7-1-1	DNP	2-3-1	DNP
YOUNGSTOWN STATE	01/14/10	70-66	W	4-6-0	10-6-2	2-1-0	22-3-2	DNP	6-1-0	DNP
CLEVELAND STATE	01/16/10	78-71	W	1-3-1	15-7-0	2-2-0	21-0-2	DNP	6-3-5	DNP
at UIC	01/21/10	64-58	W	11-4-0	9-12-4	0-0-0	10-5-2	DNP	14-4-2	DNP
at Loyola	01/23/10	86-67	W	5-2-0	12-4-5	5-6-0	10-4-4	0-0-0	15-14-3	DNP
at Milwaukee	01/29/10	82-85	L	5-4-0	21-7-1	5-1-0	17-3-4	DNP	5-3-0	DNP
at Green Bay	01/31/10	84-79	W	0-1-1	20-2-3	0-0-0	11-2-6	DNP	0-1-0	DNP
WRIGHT STATE	02/04/10	71-75	L	0-2-0	16-2-0	4-1-0	17-2-3	DNP	9-5-3	DNP

				20	23	32	33	42	45
Opponent	Date	Score		KURTH,TOMM	KENNEY,MAT	WOOD,BRAND	HALVORSEN,	MILOSEVIC,	BROEKHOFF
at Ball State	11/13/09	78-88	L	0-1-5	2-2-2	25-5-2	0-0-0	DNP	3-0-0
at #6/4 North Carolina	11/15/09	77-88	L	3-0-0	8-3-3	30-1-0	DNP	0-0-0	7-1-1
IU-SOUTH BEND	11/19/09	78-56	W	3-1-0	0-2-1	12-3-0	2-0-0	0-1-2	0-2-2
at #2/2 Michigan State	11/22/09	60-90	L	0-1-1	0-2-2	24-2-0	0-2-0	0-1-0	3-1-1
at Georgia Southern	11/27/09	97-89	W	0-0-0	2-1-2	39-9-3	DNP	3-2-1	14-5-2
vs Troy	11/28/09	64-80	L	0-2-2	11-0-2	19-4-0	1-0-2	4-3-0	2-2-1
vs Arkansas-Fort Smith	11/29/09	86-74	W	DNP	2-3-7	12-7-3	DNP	2-1-0	2-1-1
at #23/20 Butler	12/05/09	67-84	L	6-1-2	3-1-0	7-1-2	0-0-0	0-2-0	2-2-0
at #5/5 Purdue	12/09/09	62-86	L	3-0-2	9-3-2	21-9-1	1-2-0	0-0-0	5-2-0
TOLEDO	12/12/09	81-49	W	4-4-2	5-3-2	13-5-6	4-0-1	0-1-0	9-2-0
CONCORDIA (WIS.)	12/19/09	83-57	W	0-3-4	0-1-4	21-6-6	0-2-2	2-0-0	17-8-1
at IPFW	12/22/09	72-75	L	3-6-1	2-2-1	23-6-1	DNP	DNP	7-2-4
at Akron	12/27/09	57-77	L	0-1-0	7-1-1	18-5-0	1-0-0	DNP	5-1-1
MILWAUKEE	12/31/09	55-54	W	0-2-2	10-2-2	22-5-2	DNP	DNP	3-0-0
GREEN BAY	01/02/10	58-64	L	2-1-1	0-0-2	18-8-1	DNP	DNP	0-3-0
at Detroit	01/08/10	67-77	L	3-4-1	5-2-4	13-2-3	DNP	2-0-0	0-2-0
at Wright State	01/10/10	57-59	L	5-2-3	3-3-3	6-5-5	DNP	DNP	5-2-1
YOUNGSTOWN STATE	01/14/10	70-66	W	3-3-1	0-0-0	20-6-6	DNP	DNP	3-5-1
CLEVELAND STATE	01/16/10	78-71	W	3-3-5	0-1-2	17-4-2	DNP	DNP	13-8-3
at UIC	01/21/10	64-58	W	0-1-1	0-0-1	16-2-0	DNP	DNP	4-9-0
at Loyola	01/23/10	86-67	W	0-1-2	5-0-1	14-6-4	DNP	0-0-0	20-3-0
at Milwaukee	01/29/10	82-85	L	0-1-3	9-4-3	12-8-6	DNP	DNP	8-5-1
at Green Bay	01/31/10	84-79	W	6-3-1	11-2-4	26-4-2	DNP	0-1-0	10-4-3
WRIGHT STATE	02/04/10	71-75	L	0-1-0	0-1-1	18-9-3	DNP	DNP	7-13-0

Official Basketball Box Score -- Game Totals -- Final Statistics Valparaiso vs Detroit 01/08/10 7:00 p.m. at Calihan Hall, Detroit, MI

Valparaiso 67 • 6-10, 1-3

			Total	3-Ptr		Rel	boun	ds į							
##	Player		FG-FGA	FG-FGA	FT-FTA	Off	Def	Tot	PF	TP	Α	ТО	Blk	Stl	Min
04	JOHNSON, Cory	f	10-16	3-3	8-10	3	2	5	2	31	2	1	1	1	37
01	ROGERS, Michael	g	2-6	1-2	0-0	1	2	3	3	5	1	3	0	0	32
14	LITTLE, Howard	g	3-3	0-0	0-0	3	4	7	1	6	2	1	0	2	20
20	KURTH, Tommy	g	1-3	1-2	0-0	0	4	4	1	3	1	1	0	1	28
32	WOOD, Brandon	g	6-10	1-1	0-1	0	2	2	5	13	3	6	0	2	27
10	McPHERSON, Brandon		1-5	0-3	0-0	0	0	0	3	2	1	3	0	0	21
23	KENNEY, Matt		2-6	1-3	0-0	0	2	2	2	5	4	0	0	2	26
42	MILOSEVIC, Milos		1-1	0-0	0-0	0	0	0	1	2	0	1	0	0	3
45	BROEKHOFF, Ryan		0-1	0-1	0-0	1	1	2	1	0	0	0	0	0	6
	Team					0	1	1				1			
	Totals		26-51	7-15	8-11	8	18	26	19	67	14	17	1	8	200

2nd half: 12-27 FG % 1st Half: 14-24 58.3% 44.4% Game: 26-51 51.0% 3FG % 1st Half: 4-7 57.1% 2nd half: 3-8 37.5% Game: 7-15 46.7% FT % 1st Half: 2-5 40.0% 100.0% Game: 8-11 2nd half: 6-6 72.7%

Deadball Rebounds 1,1

Detroit 77 • 11-5, 4-1

		Total 3-Ptr Rebounds												
##	Player	FG-FGA	FG-FGA	FT-FTA	Off	Def	Tot	PF	TP	Α	ТО	Blk	Stl	Min
00	KEELING, Xavier f	4-6	0-2	7-10	1	2	3	3	15	3	1	0	2	30
15	KENNEDY, Thomas f	6-13	2-3	3-4	3	3	6	0	17	2	2	0	0	38
32	HOLMAN, Eli c	7-9	0-0	4-6	5	7	12	2	18	4	2	2	0	35
01	SIMON, Chase g	5-9	2-4	2-4	0	3	3	3	14	2	5	1	2	32
11	PAYNE, Woody g	1-2	0-0	1-2	0	1	1	1	3	3	4	0	4	33
03	LEE, Lamar	0-5	0-5	2-2	1	0	1	1	2	0	0	0	0	8
04	EATMON, Curtis	0-0	0-0	0-0	0	0	0	0	0	1	0	0	0	3
05	FOSTER, Donavan	2-4	2-2	0-0	1	0	1	1	6	0	0	0	0	8
24	STEPHENS, Eulis	0-2	0-1	0-0	1	0	1	0	0	0	0	0	0	5
30	BLUE, Eugene	1-1	0-0	0-0	0	2	2	0	2	0	0	1	0	8
	Team				0	1	1							
	Totals	26-51	6-17	19-28	12	19	31	11	77	15	14	4	8	200

FG % 1st Half: 8-23 34.8% 64.3% 2nd half: 18-28 Game: 26-51 51.0% 3FG % 1st Half: 1-6 16.7% 2nd half: 5-11 45.5% Game: 6-17 35.3% FT % 1st Half: 7-11 63.6% 2nd half: 12-17 70.6% Game: 19-28 67.9%

Deadball Rebounds 3

Officials: Lamar Simpson, Lamont Simpson, Terry Wymer

Technical fouls: Valparaiso-None. Detroit-None.

Attendance: 2277

Score by periods	1st	2nd	Total
Valparaiso	34	33	67
Detroit	24	53	77

	In	Off	2nd	Fast	
Points	Paint	T/O	Chance	Break	Bench
VALPO	34	9	14	11	9
DETROIT	36	21	14	15	10

Last FG - VALPO 2nd-00:13, DETROIT 2nd-01:11. Largest lead - VALPO by 10 1st-00:56, DETROIT by 13 2nd-00:27.

Score tied - 3 times. Lead changed - 6 times.